
National Criminal Justice Reference Service



This microfiche was produced from documents received for inclusion in the NCJRS data base. Since NCJRS cannot exercise control over the physical condition of the documents submitted, the individual frame quality will vary. The resolution chart on this frame may be used to evaluate the document quality.



MICROCOPY RESOLUTION TEST CHART NATIONAL BUREAU OF STANDARDS-1963-A

Microfilming procedures used to create this fiche comply with the standards set forth in 41CFR 101-11.504.


Points of view or opinions stated in this document are those of the author(s) and do not represent the official position or policies of the U. S. Department of Justice.

National Institute of Justice United States Department of Justice Washington, D.C. 20531

 $\left\{ \right\}$

8/16/83

0



1-17-83

CRIME IN TEXAS CALENDAR YEAR 1981

UNIFORM CRIME REPORTING BUREAU CRIME RECORDS DIVISION

DEPARTMENT OF PUBLIC SAFETY

COMMISSION CHARLES D. NASH CHAIRMAN W. C. (BILL) PERRYMAN WILLIAM B. BLAKEMORE, II

JAMES B. ADAMS DIRECTOR

LEO E. GOSSETT ASST. DIRECTOR

SPECIAL NOTICE

Texas law requires state agencies, including the Department of Public Safety, to notify persons on that agency's mailing or distribution list that anyone desiring to continue receiving the agency's publications for the next year, must indicate that desire in writing to the state agency. The law goes on to say the state agency can then only furnish future publications to those persons that have requested so in writing.

To assist DPS in meeting this requirement those persons currently on our mailing list are asked to detach and return the Publication Request Form below. This form is printed as a business reply card and requires no postage on the part of the sender. The Publication Request Form also has a self-adhesive mailing label which has your name and mailing address as we currently have it on our mailing list. Check your address label for accuracy. If you have any changes, simply note them on the label attached to the form. Should you desire to continue receiving "Crime in Texas" publications, simply complete the Publication Request Form and mail the form back to the Texas Department of Public Safety.

 \bigcirc

If you are not currently on the mailing list, but desire to receive our publications, simply write a letter making your request known. In your correspondence please indicate your preferred mailing address as you would like it to appear on cur mailing files. Send your letter to: Texas Department of Public Safety, Uniform Crime Reporting Bureau, P. O. Box 4143, Austin, Tx 78765.



This document has been reproduced exactly as received from the person or organization originating it. Points of view or opinions stated in this document are those of the authors and do not necessarily represent the official position or policies of the National Institute of Justice.

granted by

to the National Criminal Justice Reference Service (NCJRS).

TEXAS CRIME REPORT LOUISITIONS 1981

AN ANNUAL REPORT COMPILED BY THE **UNIFORM CRIME REPORTING BUREAU CRIME RECORDS DIVISION**

TEXAS DEPARTMENT OF PUBLIC SAFETY 5805 NORTH LAMAR BOULEVARD **AUSTIN. TEXAS**

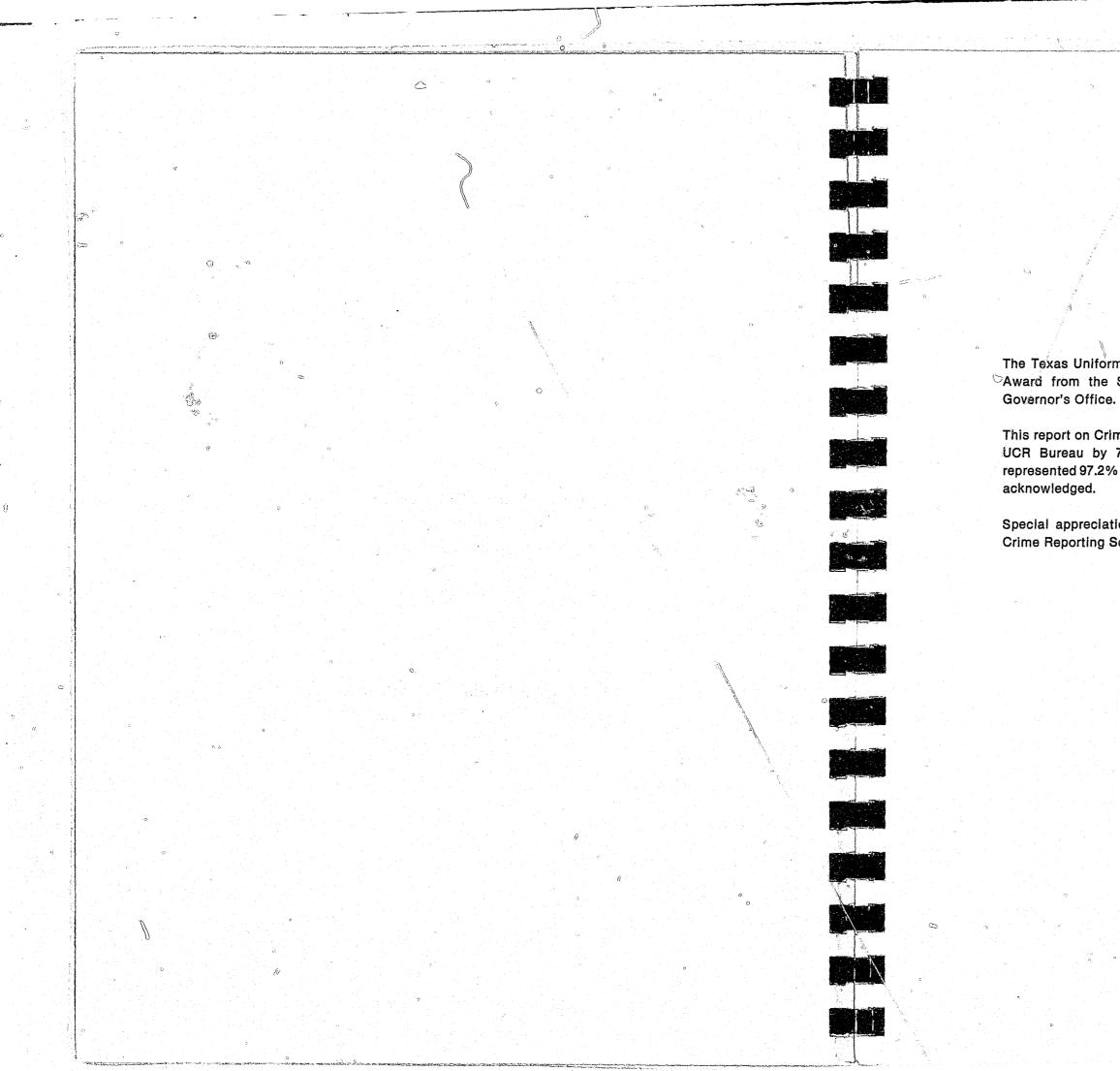
85764 U.S. Department of Justice National Institute of Justice

Permission to reproduce this copyrighted material has been

Texas Department of Public Safety

Further reproduction outside of the NCJRS system requires permis sion of the copyright owner.

UCR-27



ACKNOWLEDGEMENTS

The Texas Uniform Crime Reporting Program has been made possible by a Grant Award from the State of Texas through the Criminal Justice Division of the

This report on Crime in Texas during 1981 was compiled from data submitted to the UCR Bureau by 737 Texas Sheriffs and Chiefs of Police whose jurisdictions represented 97.2% of the State's population. Their excellent cooperation is gratefully

Special appreciation is extended to the Federal Bureau of Investigation Uniform Crime Reporting Section for the assistance provided to the Texas UCR Program.

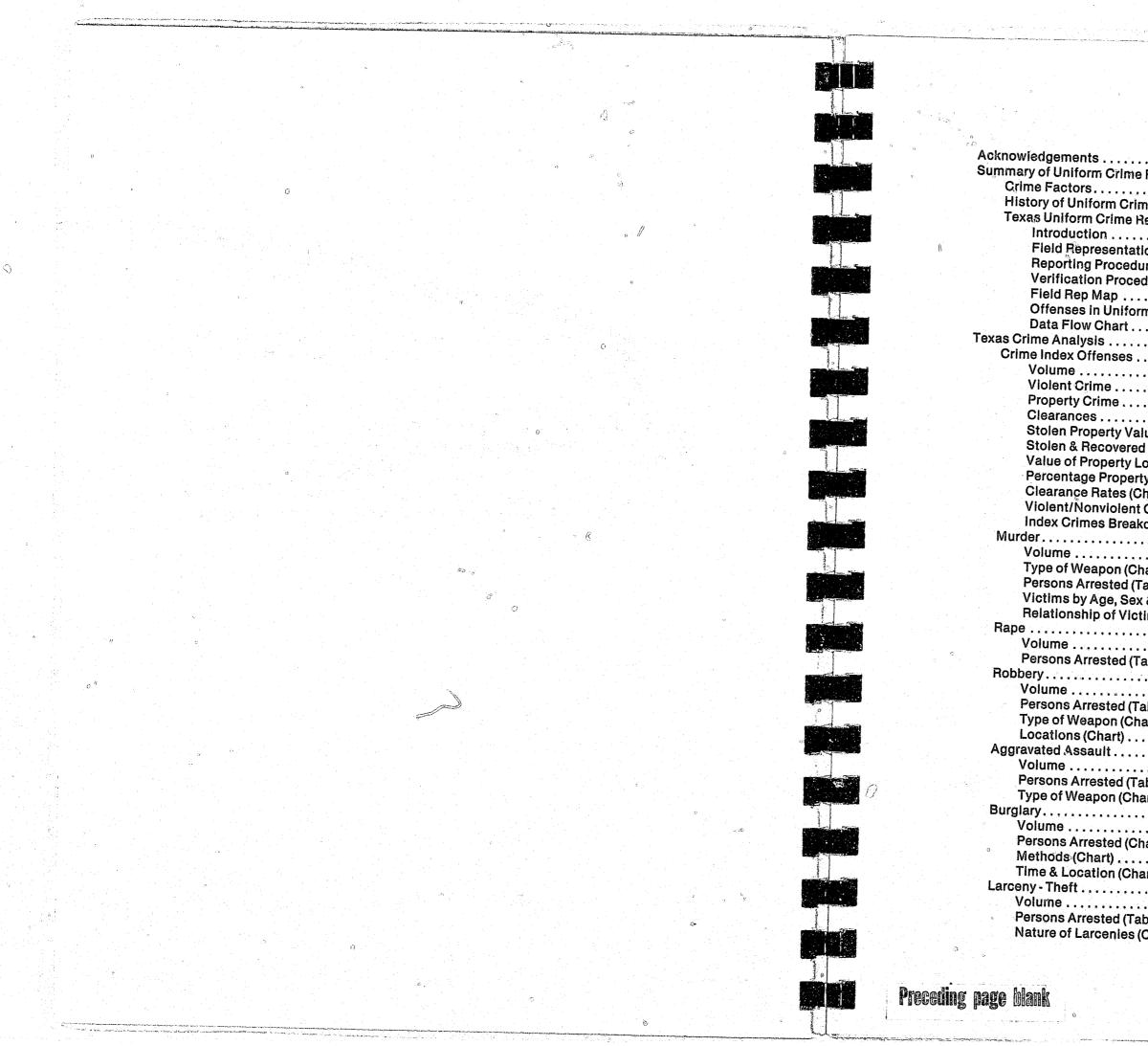


TABLE OF CONTENTS

 $\left(\right)$


(F)

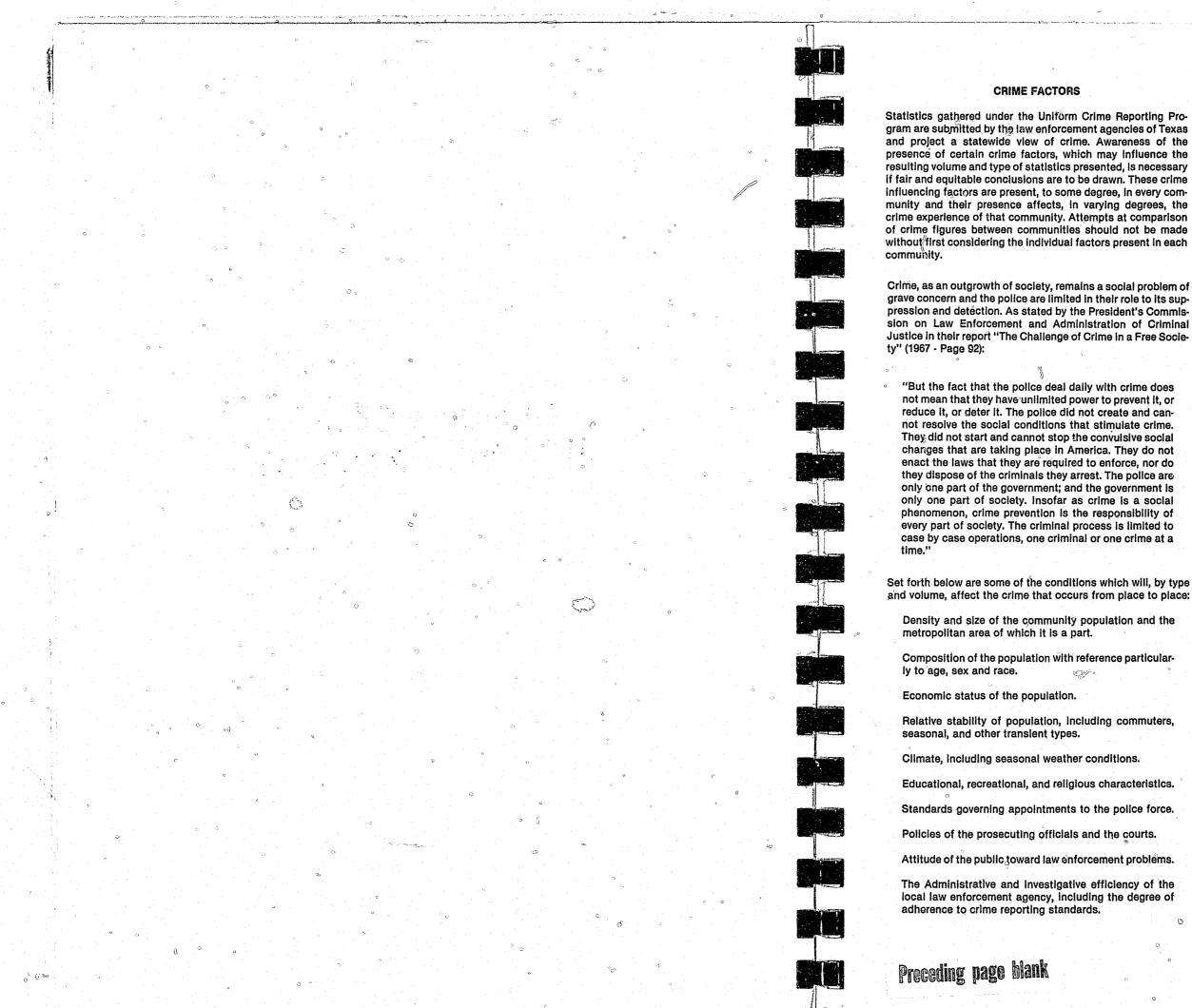
Reporting Program	-
ne Reporting	. 3
Reporting Program	A
10n	
dures	4
m Crime Reporting	_
* * * * * * * * * * * * * * * * * * * *	- 7
*****	44
*****	ंज न
********	4.4
lue .	
ost (Chart)	. 11
ty Value Recovered (Chart)	10
Crime (Chart)	40
(down (Chart)	40
nart)	15
able)	4 5
uni to Offender (Table)	.40
aDie)	17
able)	40
aly	18
***************************************	10
able)	
art)	10
*****	00
nary	20
art)	20
ble) Chart)	21 21

Æ		
1	Motor Vehicle Theft	
	Volume	22
	Volume Stolen Motor Vehicles Recovered	22
	Stolen Motor Vehicles Recovered Persons Arrested (Table)	22
	Crime Clock	24
	Estimated Crime in Texas.	25
	Urban Crime by Population Groups Bural Crime by Population Groups	27
	Texas Crime by Contributor	. 31
	Months on File Index Crimes by County (Table) Texas Arrest Data	. 33
	Texas Arrest Data. Juvenile Male Arrests (Table) Juvenile Female Arrests (Table)	
	Juvenile Female Arrests (Table)	. 55
	Adult Male Arrests (Table)	. 56
	Adult Female Arrests (Table) Texas Law Enforcement Officers Killed or Assoulted	. 57
	Texas Law Enforcement Officers Killed or Assaulted	. 59
	Law Enforcement Code of Ethics	. 61
	Officers Killed 1972 - 1981 (Chart) Locations of Officers Killed (Man)	. 63
	Locations of Officers Killed (Man)	.65
	Officers Assaulted	. 66
	Time (Table)	67
	Full-Time Civilian Employees (Table)	67
	Glossary of Terms	69
		7.4

İV







HISTORY OF UNIFORM CRIME REPORTING

The Uniform Crime Reporting Program of the Federal Bureau of investigation provides a nationwide view of crime based on the submission of police statistics by city, county, and state law enforcement agencies throughout the country.

The Uniform Crime Reporting Program is the outgrowth of a need for a national and uniform compliation of law enforcement statistics. A voluntary national Program of collection of crime counts was initiated in 1930 by the Committee on Uniform Crime Records of the International Association of Chiefs of Police (IACP). In that same year, the Federal Bureau of Investigation (FBI) was authorized by the Congress of the United States to serve as the national clearinghouse for statistical information on crime.

Crime reports are obtained from law enforcement agencies throughout the Nation based on uniform classifications and procedures of reporting. In an effort to provide as complete a picture of crime in the United States as possible, the Committee on Uniform Crime Records of the IACP chose to obtain data on offenses that became known to police. A meaningful overview of crime was available through examination of seven offenses which were selected because of their seriousness. frequency of occurrence and likelihood of being reported to police. These offenses, known as the Crime Index Offenses, are murder, forclibe rape, robbery, aggravated assault, burglary, larceny-theft and motor vehicle theft.

To provide for uniformity nationwide in the reporting of these offenses, standardized definitions were adopted. This standardization was necessary to overcome the variations in definitions of criminal offenses in the states and localities. Reporting agencies are required to interpret local criminal acts and law violations in the context of these definitions prior to submission of their counts to the FBI. Because of the differences among the state codes, there is no possibility in a Program such as this to distinguish between crimes by designations such as "felony" or "misdemeanor".

The Committee on Uniform Crime Records, IACP, continues to serve in an advisory capacity to the FBI in the operation of this Program.

The National Sheriff's Association (NSA) in June, 1966, established a Committee on Uniform Crime Records to serve In an advisory capacity to the NSA membership and the national Uniform Crime Reporting Program. This Committee actively encourages sheriffs throughout the country to fully participate in this important Program.

Committees on Uniform Crime Reporting within state law enforcement associations are active in promoting interest in the Uniform Crime Reporting Program, fostering widespread and more intelligent use of uniform crime statistics, and lending assistance to contributors when the need exists.

In recent years, the FBI has actively assisted individual states in the development of statewide programs of police statistics compatible with the national system. These state statistical programs provide the advantage of increased coverage of law enforcement agencies due to state mandatory reporting requirements. The state systems also can provide direct and frequent service to law enforcement agencies in assuring completeness and quality of information provided by them.

The conditions under which these systems are developed provide for consistency and comparability in the data submitted to the national Program. They also permit regular and timely reporting of the national crime data. These conditions are:

(1) The State Program must conform to the national Uniform Crime Reports standards, definition, and information required. This, of course, does not prohibit the state from collecting other statistical data beyond the national collection. (2) The state criminal justice agency must have a proven, effective, mandatory, statewide Program and have instituted acceptable quality control procedures. (3) Coverage within the state by a state agency must be, at least, equal to that attained by national Uniform Crime Reports. (4) The state agency must have adequate field staff assigned to conduct audits and to assist contributing agencies in record practices and crime reporting procedures. (5) The state agency must furnish to the FBI all of the detailed data regularly collected by the FBI in the form of duplicate returns, computer printouts, and/or magnetic tape. (6) The state must have the proven capability (tested over a period of time) to supply all the statistical data required to the FBI in time to meet national Uniform Crime Reports publication deadlines. (7) The FBI will continue its internal procedures to editing and reviewing individual agency reports for both completeness and guality. (8) The FBI will continue to have direct contact with individual contributors within the state where necessary in connection with crime reporting matters, but will coordinate such contacts with the state agency. (9) Upon request, the FBI will continue its training programs within the state with respect to police records and crime reporting procedures. For mutual benefit these will be coordinated with the state agency.

Source: FBI Crime in the United States 1975

THE TEXAS UNIFORM CRIME REPORTING PROGRAM

Introduction

On January 1, 1976, Texas joined a growing number of states that have adopted the Uniform Crime Report as the official statewide crime report. The Department of Public Safety has accepted the responsibility to collect, validate and tabulate Uniform Crime Reports from all reporting jurisdictions in Texas. A Uniform Crime Reporting Bureau was established within the Identification and Criminal Records Division to coordinate the collection, processing and dissemination of data regarding the extent of major crime in Texas.

The fundamental objective of the Uniform Crime Reporting Program is to produce a reliable set of criminal statistics for use in law enforcement administration, operation, and management. This compiled data is also intended for the use and information of other professionals and scholars who have an interest in the crime problem. At the same time, this information is important as a reference source for the public as an indicator of the crime factor in our society.

The means utilized to attain these objectives are: (1) To measure the extent, fluctuation, distribution, and nature of crime in Texas through presentation of data on the seven Crime Index Offenses. (2) To measure the total volume of serious crime known to police. (3) To show the activity and coverage of law enforcement agencies through arrest counts and police employee strength data.

Field Representation

In compliance with national guidelines for field representation, the Texas Crime Reporting Program has assigned five persons to assist local agencies in crime reporting procedures.

Working out of Austin, each field representative is responsible for a specific area (see map on page 5) to assist local police agencies in the resolution of reporting problems, train new personnel and contact non-reporting agencies to enlist their participation in the Program.

Reporting Procedures

Each contributing agency is responsible for compiling its own crime reports and submitting them to the Uniform Crime Reporting Program. The Program, in an effort to maintain quality and uniformity in the data received, furnishes full-time field representatives who provide training in Uniform Crime Reporting procedures. All contributors also are furnished with the Uniform Crime Reporting Handbook which outlines in detail procedures for scoring and classifying offenses. The Handbook illustrates and discusses the monthly and annual reporting forms as well as the numerous tally sheets made available to facilitate the periodic tabulation of desired data.

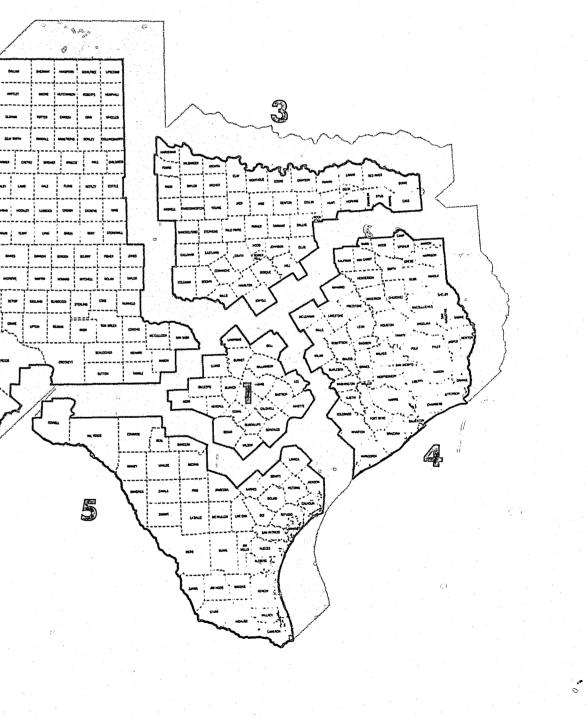
On a monthly basis, law enforcement agencies report the number of offenses known to them in the following crime categories: murder, forcible rape, robbery, assault, burglary, larceny-theft and motor vehicle theft. The count of offenses is taken from the records of complaints received by law enforcement agencies from victims, witnesses, or other sources, or discovered by agencies during their own operations. Complaints determined by subsequent investigations to be unfounded are eliminated from the count. The resulting number of "offenses known to law enforcement officials" in these crime categories is reported without regard to whether anyone is arrested, stolen property is recovered, local prosecutive policy, or any other consideration. Municipal and county agencies also report, on a monthly basis, supplemental offense information such as the value of property stolen and recovered, circumstances surrounding homicides and other pertinent data. Additionally, monthly reports of persons arrested are submitted. These reports provide information concerning the age, sex and race of all persons arrested by each individual law enforcement agency.

Verification Procedures

An obvious concern in the collection of crime statistics is the validity and uniformity of the data received. With the receipt of monthly reports covering 737 jurisdictions, prepared on a voluntary basis, the problems of attaining uniformity are readily apparent. It is standard operating procedure to examine each incoming report not only for arithmetical accuracy but also, and possibly of even more importance, for reasonableness as a possible indication of errors.

Numerous checks and cross checks are used to insure the accuracy of the reports. Errors of a minor nature are corrected by the UCR report verifiers without contacting the contributor. Necessary arithmetical adjustments or unusual variations are noted by the UCR verifiers and brought to the attention of the submitting agency by direct contact through a UCR field representative. Upon resubmission of a corrected return from a field representative, the forms are re-verified. Upon completion of all individual form verification processes, summary statistics in various forms are derived.

TEXAS UNIFORM CRIME REPORTING FIELD REPRESENTATIVE AREAS



5

13) M A great deal of the success of Texas' UCR Program to this point has been due to the full time field staff assigned to assist local agencies in crime reporting procedures. Personal contact is invaluable to the accuracy and uniformity of UCR data received.

OFFENSES IN UNIFORM CRIME REPORTING

Offenses in Uniform Crime Reporting are divided into two groupings designated as Part I and Part II offenses. Crime Index offenses are included among the Part I offenses. Offense and arrest information is reported for the Part I offenses on a monthly basis, whereas only arrest information is reported for Part II offenses.

The Part I offenses are as follows:

1. Criminal homicide.-(a) Murder and nonnegligent mansfaughter: All willful felonious homicides as distinguished from deaths caused by negligence. Excludes attempts to kill, assaults to kill, suicides, accidental deaths, or justifiable homicides. Justifiable homicides are limited to: (1) The killing of a person by a law enforcement officer in line of duty; and (2) The killing of a person in the act of committing a felony by a private citizen. (b) Manslaughter by negligence: Any death which the police investigation established was primarily attributable to gross negligence of some individual other than the victim.

2. Forcible rape.-The carnal knowledge of a female, forcibly and against her will in the categories of rape by force, assault to rape, and attempted rape. Excludes statutory offenses (no force used—victim under age of consent).

3. Robbery.-Stealing or taking anything of value from the care, custody, or control of a person by force or by violence or by putting in fear, such as strong-arm robbery, stickups, armed robbery, assaults to rob, and attempts to rob.

4. Aggravated assault.-Assault with intent to kill or for the purpose of inflicting severe bodily injury by shooting, cutting, stabbing, maiming, poisoning, scalding, or by the use of acids, explosives, or other means. Excludes simple assaults.

5. Burglary---breaking or entering.-Burglary, house-breaking, safecracking, or any breaking or unlawful entry of a structure with the intent to commit a felony or a theft. Includes attempted forcible entry.

6. Larceny-theft (except motor vehicle theft).—The unlawful taking, carrying, leading, or riding away of property from the possession or constructive possession of another. Thefts of bicycles, automobile accessories, shoplifting, pocket-picking, or any stealing of property or article which is not taken by force and violence or by fraud. Excludes embezzlement, "con" games, forgery, worthless checks, etc.

7. Motor vehicle theft.-Unlawful taking or stealing or attempted theft of a motor vehicle. A motor vehicle is a self-propelled vehicle that travels on the surface but not on ralls. Specifically excluded from this category are motor boats, construction equipment, airplanes, and farming equipment.

8. Arson.-Willful or malicious burning with or without intent to defraud. Includes attempts.

The Part II offenses are:

9. Other assaults (simple).-Assaults which are not of an aggravated nature. 10. Forgery and ccunterfeiting.-Making, altering, uttering or possessing, with intent to defraud, anything false which is made to appear true. Includes attempts.

11. **Fraud.**-Fraudulent conversion and obtaining money or property by false pretenses. Includes bad checks except forgeries and counterfeiting. Also includes larceny by ballee.

12. Embezzlement.-Misappropriation or misapplication of money or property entrusted to one's care, custody or control.

13. Stolen property; buying, receiving, possessing.-Buying, receiving, and possessing stolen property and attempts.

14. Vandalism.-Willful or malicious destruction, injury, disfigurement, or defacement of property without consent of the owner or person having custody or control.

15. Weapons; carrying, possessing, etc.-All violations of regulations or statutes controlling the carrying, using, possessing, furnishing, and manufacturing of deadly weapons or silencers. Includes attempts.

16. **Prostitution and commercialized vice.** Sex offenses of a commercialized nature and attempts, such as prostitution, keeping a bawdy house, procuring, transporting women for immoral purposes, etc.

17. Sex offenses (except forcible rape, prostitution, and commercialized vice). Statutory rape, offenses against chastity, common decency, morals, and the like. Includes attempts.

18. Narcotic drug laws.-Offenses relating to narcotic drugs, such as unlawful possession, sale, use, growing and manufacturing of narcotic drugs.

19. Gambling. Promoting, permitting, or engaging in illegal gambling.

20. Offenses against the family and children.-Nonsupport neglect, desertion, or abuse of family and children.

21. Driving under the influence.-Driving or operating any motor vehicle or common carrier while drunk or under the influence of liquor or narcotics.

22. Liquor laws.-State or local liquor law violations, except "drunkenness" (class 23) and "driving under the influence" (class 21). Excludes Federal violations.

23. Drunkenness. Drunkenness or intoxication.

24. Disorderly conduct.-Breach of the peace.

25. Vagrancy.-Vagabondage, begging, loitering, etc.

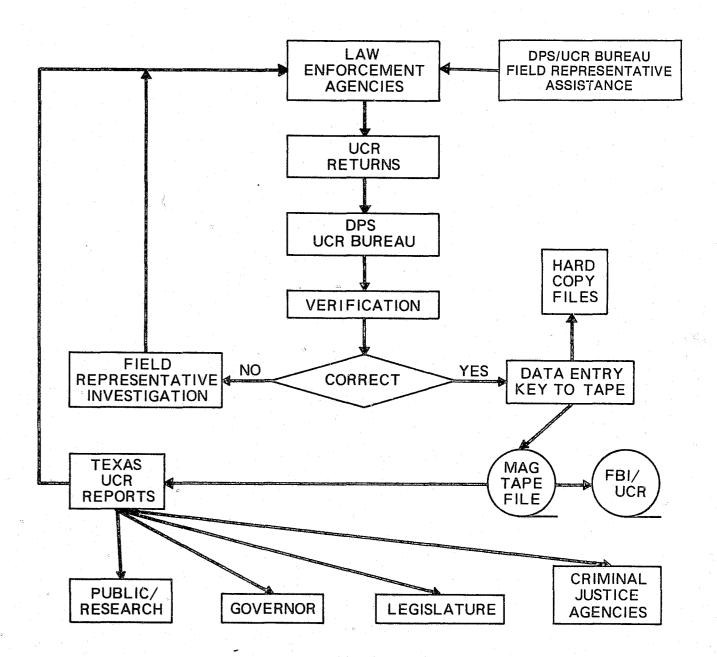
26. All other offenses.-All violations of state or local laws, except classes 1-25 and traffic.

27. Suspicion.-Arrests for no specific offense and released without formal charges being placed.

28. Curfew and loitering laws (juveniles).-Offenses relating to violation of local curfew or loitering ordinances where such laws exist.


29. Runaway (juveniles).-Limited to juveniles taken into protective custody under provisions of local statutes as runaways.


TEXAS UNIFORM CRIME REPORTING DATA FLOW CHART





- (H





CRIME INDEX OFFENSES

Clearances

For Uniform Crime Reporting purposes, a Crime Index Offense is cleared when a law enforcement agency has identified the offender, there is enough evidence to charge him and he is actually taken into custody. The arrest of one person can clear several crimes or several persons may be arrested in the process of clearing one offense. Clearances are also recorded in exceptional circumstances when some element beyond law enforcement control precludes formal charges against the offender.

Law enforcers in Texas cleared by arrest or exceptional clearance 21% of all Index Offenses reported to them in 1981. 49.5% of the Violent Crimes were cleared while 18.4% of all Non-Violent Crimes were cleared.

Reports submitted by the law enforcement agencies of the State during 1981 disclosed that, in the area of Violent Crime. they were successful in solving 73% of the Murder offenses, 49% of the Forcible Rapes, 29% of all Robberies, and 62% of all Aggravated Assaults. They showed clearances in Property Crimes of 14% in Burglary, 21% in Larceny-Theft, and 18% in Motor Vehicle Theft. Arson has an 18.4% clearance rate statewide.

The relatively high clearance rate for Violent Crimes as compared to the Non-Violent Property Crimes is in part attributable to the volume difference between the two. The volume of Property Crime is much greater than that of Violent Crime and police investigation of Violent Crime is usually more intense. The element of confrontation between the victim and the perpetrator also contributes to the higher rate of solution.

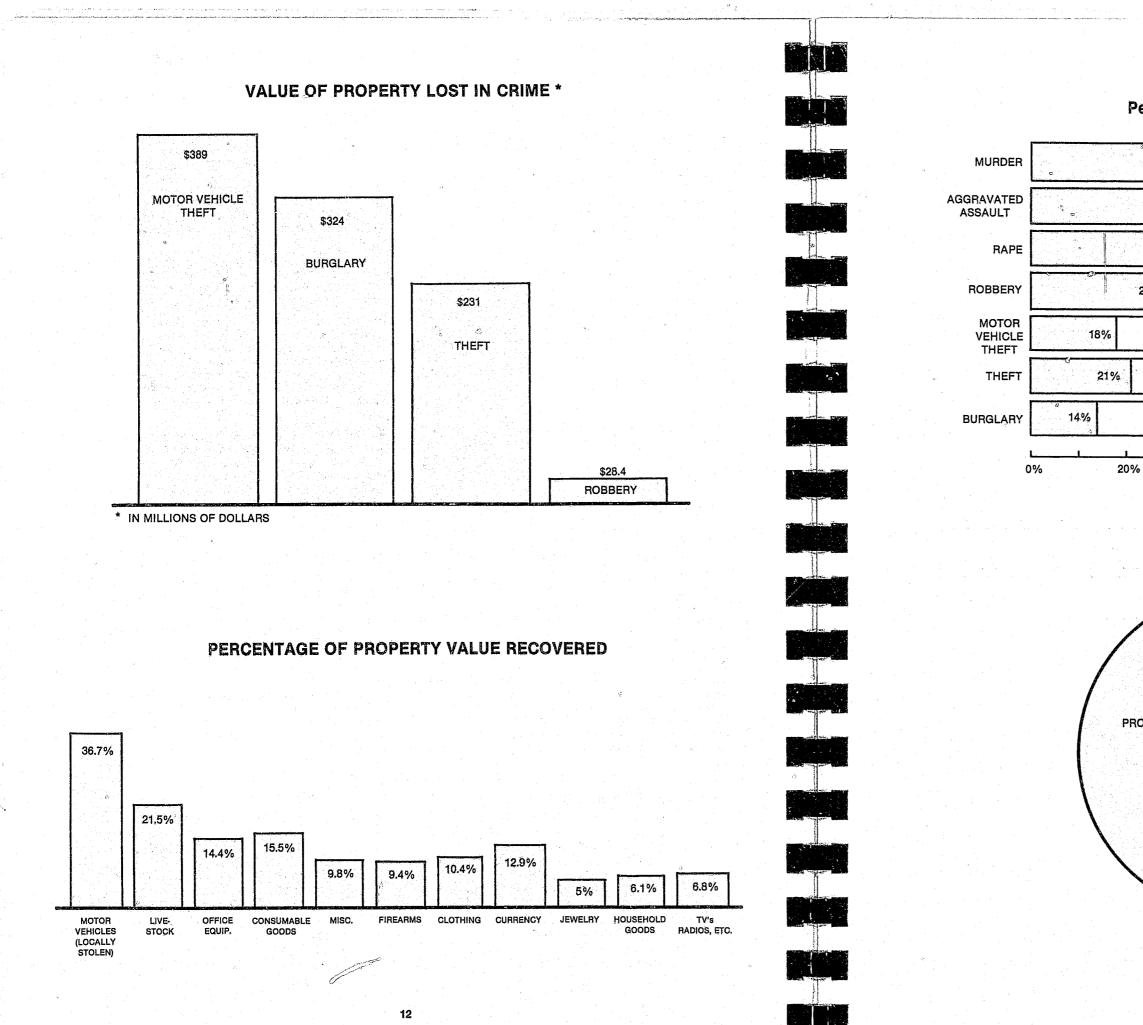
In 1981, persons under the age of 18 represented 15.5% of all cases solved. They accounted for 5.4% of all Violent Crime Clearances, while being responsible for 18.1% in the Non-Violent Crime categories. The involvement rate of persons under 18 years of age was 4.5% for Murder, 6.3% for Forcible Rape, 6.8% for Robbery, and 5% for Aggravated Assault. In the Non-Violent Crime categories, this age group accounted for 19.7% of the burglarles, 18% of the Larceny-Thefts, and 14.5% of the Motor Vehicle Thefts.

Stolen Property Value

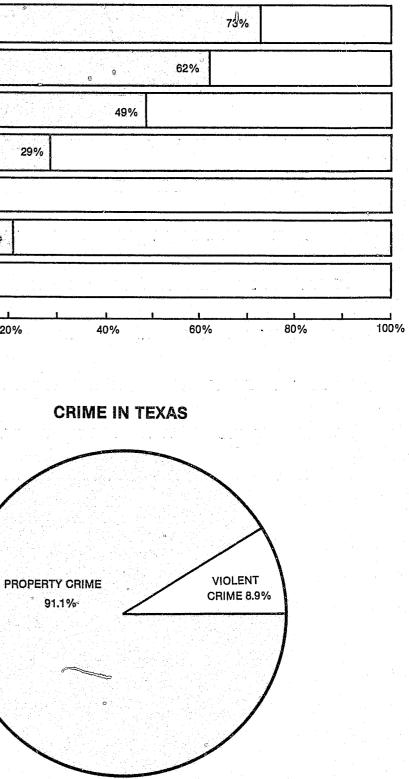
The Total Value of Property Reported Stolen during 1981 in Texas was \$973,000,202. Although police recoveries reduced this loss by 19.5%, the remaining unrecovered portion represents a loss of \$783,663,058 to the victims.

PROPERTI DI TIPE AN	NOPENTI DI TIPE AND VALUE			
е,	STOLEN	RECOVERED		
ETC.	46,722,183	6,025,370		
OUS METALS	140,873,973	7,012,268		
	17,691,290	1,840,950		
DTOR VEHICLES	376,488,985	138,038,049	1	
	13,965,726	2,010,089		
S, STEREOS, ETC.	71,265,665	4,851,714		
	17,624,018	1,651,773		
	27,166,402	1,666,638		
	6,337,973	980,677		
	3,008,426	645,399		
	251,855,561	24,614,217		
	\$973,000,202	\$189,337,144		

PROPERTY BY TYPE AND VALUE



CLEARANCE RATES Percentage of Crime Cleared



MURDER .3% RAPE .8% ROBBERY 3.2% Û AGGRAVATED 4.6% ASSAULT THEFT 9.3% MOTOR VEHICLE 30.9% THEFT ο, BURGLARY 50.9%

CRIME BREAKDOWN



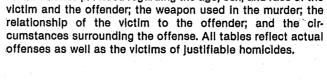








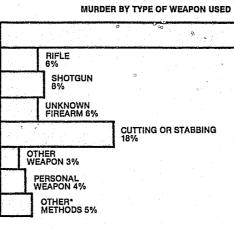




jury, or other judicial body.

Volume

were cleared.



* Includes poison, fire, narcotics, drowning, strangulation, asphyxiation, etc

MURDER

14

Murder, as defined in the Uniform Crime Reporting Program, is the willful killing of one human being by another. Any death due to a fight, argument, quarrel, assault or commission of a crime is included here. Attempts to kill and assaults to kill are scored as aggravated assaults and not as murder. Suicides, accidental deaths, and justifiable homicides are also excluded. The classification of this offense, as for all other Crime Index offenses, is based upon police investigation as opposed to the determination of a court, medical examiner, coroner,

The estimated number of murders in 1981 was 2438. Additionally, there were 91 killings classified as jusitifiable - the killing of a felon by a peace officer in the line of duty or the killing of a felon by a private citizen. Throughout the State, law enforcement agencies continue to be successful in clearing or solving by arrest a greater percentage of murders than any other Crime Index offense. In 1981, 73 percent of the murders

The law enforcement agencies which participate in Uniform Crime Reporting cooperate in providing additional Information regarding homicide so that a more in depth analysis of this offense can be made. Through a supplemental reporting system, information is provided regarding the age, sex, and race of the

Ø	HANDGUN 50%	
	-	


AGE GROUPS			NUMBER ARI	RESTED
Under 10	M		1	
10-12	F		0	
13-14	F		0 14	
15	F		5	
	M F		26 3	
16	M F		42 4	
17	M F		77 12	
18	M		84	
19	F M		10 68	
20	F M		11 81	
21	F		8	
	M F		107 8	
22	M F		81 8	
23	M		72	
24	Μ		7 85	
25-29	F M		9 342	
30-34	F		55 216	
35-39	🏹 F		47	
	F		166 34	
40-44	M F		122 19	
45-49	M		96	
50-54	F M		16 54	
55-59	F M		13 45	
60-64	F M		8 19	
	F		5	
65 & Over	M F	· · · ·	40 4	
TOTAL	M F		1840 286	
WHITE			1366	
BLACK OTHERS			756 4	
Ethnic origin of above	when I	(nown - 65.	5% non Hispa	nic

9 O.	<u></u>		
	, u		
PERCENTAGE DISTRIBU	TION OF MURDE	R VICTIMS	
BY REL	ATIONSHIP		· ø .
VICTIM		DEDOENT	
VICTIM		PERCENT	
Husband		4.7%	
Wife 🎒		3.9	
Common Law Husband		1.6	
Common Law Wife		ं .7	
Mother		.4	
Father		1.0	
Son		.9	
Daughter		.2	
Brother	et	1.2	
Sister		.2	
In law		1.7	
Other family		2.0	
Other known to victim		39.9	2
Stranger		16.2	
Relationship unknown		25.4	

-83

			SEX		RACE	
AGE		MALE	FEMALE	WHITE	BLACK	OTHER
1-9	2.1%	1.4	.7	1.6	.5	0
10-14	.6	.3	.3	.3	.3	0
15-16	1.0	.8	.2	.6	.4	0
17-19	6.9	5.4	1.5	ເຈັ້ 5.3	1.6	0
20-24	18.6	15.0	3,6	12.7	5.8	.1
25-29	18.7	16.3	2.4	3 1.9	6.8	0
30-34	13.8	11,9	1.9	۲.8	5.9	.1
35-39	8.8	7.3	1.5	5.9	2.8	.1
40-44	7.8	6.4	1.4	5.3	2,5	0
45-49	5.2	4.4	.8	3.8	1.4	· 0 *
50-54	4.2	3.3	.9	2.7	1.5	0
55-59	3.1	2.6	.5	1.9	1.2	0
60-64	1,8	1.5	.3	1.2	.6	0
65-69	1.3	.9	.4	.8	.5	0
70 & Over	1.9	1.2	.7	1.4	.5	0
Age Unknown	4.2	3.7	.5	3.2	.6	.4
TOTAL	100 %	82.4	17.6	66.4	32.9	.7

16



. 51

RAPE

Forcible rape is the carnal knowledge of a female through the use of force or the threat of force. Assaults to commit forcible rape are also included; however, statutory rape (without force) is not counted in this category. Crime counts in this offense classification are broken down by actual forcible rapes and attempted forcible rapes.

Forcible rape differs from other violent crimes in that the victim, in many cases, is hesitant in reporting the offense to police. The rigors of court procedure, embarrassment and fear of any accompanying stigma have a deterrent effect on the victim's willingness to make the crime known to police. The presence of a prior relationship between victim and perpetrator makes the determination of the act of force difficult to establish, and the usual clandestine nature of the offense presents a problem in verification.

Volume

Cases of forcible rape reported to law enforcement agencies in Texas in 1981 totaled an estimated 6,816.

AGE GROUPS

5

Under 10	М			5
10-12	F	• · · · · ·		0
13-14	F M			0 40
15	F			5 49
16	F M			2 92
2012 - 10 10	F			2 98
17	F			2
18	M F		ŝ	138 0
19	M			110
20	F M			2 138
21	F			3 114
	F			4
22	M			138 5
23	М			119
24	F			4 121
25-29	F			1 459
	F			0
30-34	M F			264 3
35-39	M			156 3
40-44	M			76
45-49	F			0 46
	F			0
50-54	M F			41
55-59	M			12
60-64	F			0 6
5	F			0 14
65 & Over	F			1
TOTAL	M F			2243 38
WHITE BLACK OTHERS				1364 908 9

NUMBER ARRESTED

Ethnic origin of above when known - 72.7% non Hispanic

ROBBERY

Robbery is a vicious type of crime which takes place in the presence of the victim to obtain property or a thing of value from a person by use of force or threat of force. Assault to commit robbery and attempts are included. This is a violent crime and frequently results in injury to the victim.

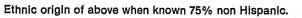
Volume

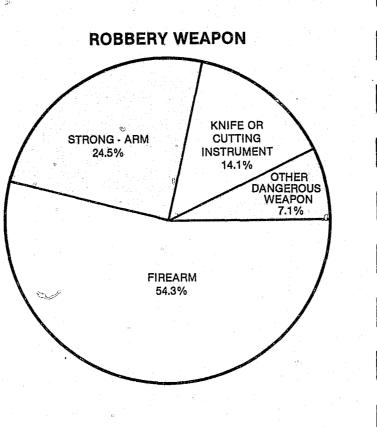
اليورد لوصاحا ورا

An estimated 28,516 cases of robbery occurred in Texas in 1981. The average value loss in each robbery incident was approximately \$1050.

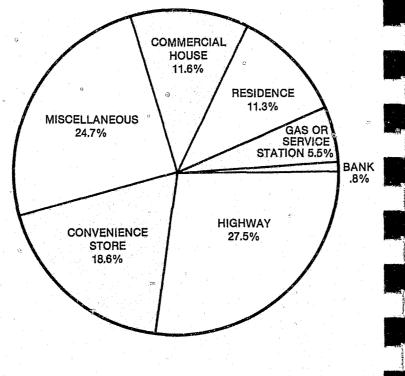
AGE GROUPS	NUN	IBER ARRESTED
Under 10	M	5
10-12	F	1
10-12	M F	65 6
13-14	M	183
15	F	23 215
	F	15
16	M F	271 28
17	M	399
40	F	26
18	M F	472 42
19	М	455
20	F M	49 423
	F	47
21	M	416
22	F	45 368
	F	51
23	M F	391 29
24	M	299
25-29	F	25
20-29	M F	1119 127
30-34 🔉	Μ	561
35-39	F M	66 291
	F	29
40-44	M	158
45-49	F	14 87
	F	5
50-54	M F	59 6
55-59	M	29 °
60-64	F	1
00-04	M	7 0
65 & Over	M F	36 7
TOTAL	Μ	6309
	F	642
WHITE BLACK		3776 3154
OTHERS		21







ROBBERY LOCATIONS



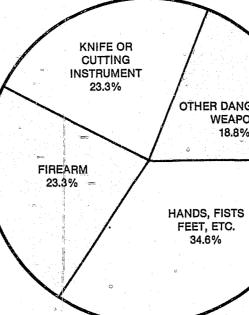
AGGRAVATED ASSAULT

Aggravated assault is defined as an unlawful attack by one person upon another for the purpose of inflicting severe bodlly injury usually accompanied by the use of a weapon or other means likely to produce death or serious bodily harm. Attempts are included since it is not necessary that an injury result when a gun, knlfe, or other weapon is used which could and probably would result in serious personal injury if the crime were successfully completed.

Volume

Cases of aggravated assault in Texas in 1981 totaled 40,673. The use or attempted use of dangerous weapon in an assault or the serious injury inflicted by hands, fists, or feet separates this index offense from those assaults categorized as "simple" and not felonious in nature. There were 46,250 "simple" assaults reported in Texas in 1981.

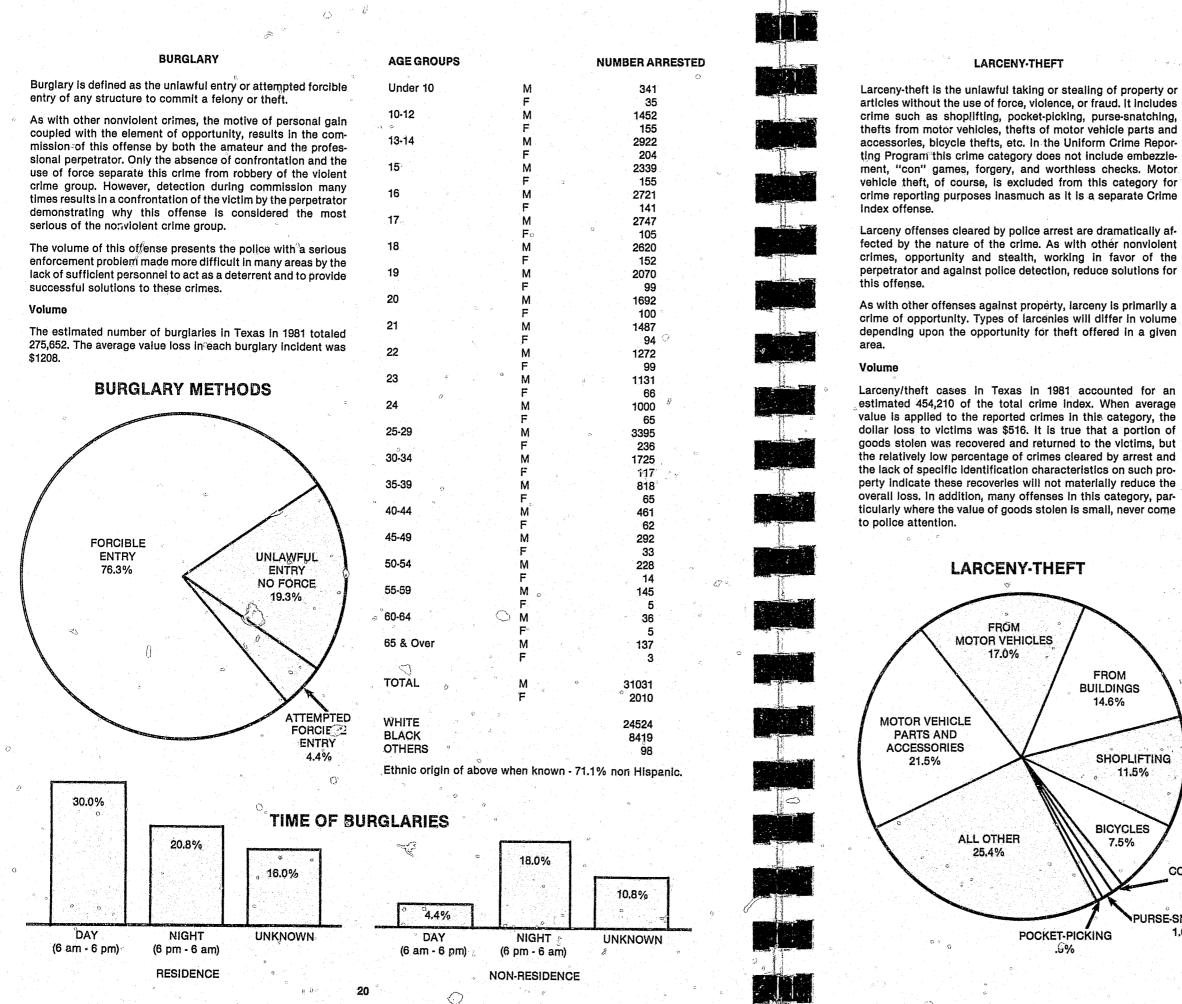




OTHER DANGEROUS WEAPON 18.8%

AGE GROUPS		NUMBER ARRESTED
Under 10	M	20
10-12	F M	5 103
10-12	. F	10
13-14	M	228
46	F	68
15	M F	242 63
16	M	419
ср ¹	F	56
17	M ⁴	419 38
18	M	581
	F	62
19	м	618
20	F M	56 652
	F	81
21	М	653 o
22	F	70 593
22	M F	65
23	M	568
· · ·	F	76
24	M F	612 56
25-29	Г М	2337
	F	292
30-34	M	1466
35-39	F M	188 1076
00-00	F 🥑	125
40-44	M	636
4F 40	F °	104
45-49	M F	467 62
50-54	M	289
	F	34
55-59	M F	192
60-64	г М «	30 89
	F	13
65 & Over	M	126
	F	9
TOTAL	M	12386
	F	1563
WUITE		0026
WHITE BLACK		9936 3969
OTHERS		44

Ethnic origin of above when known - 66% non Hispanic.



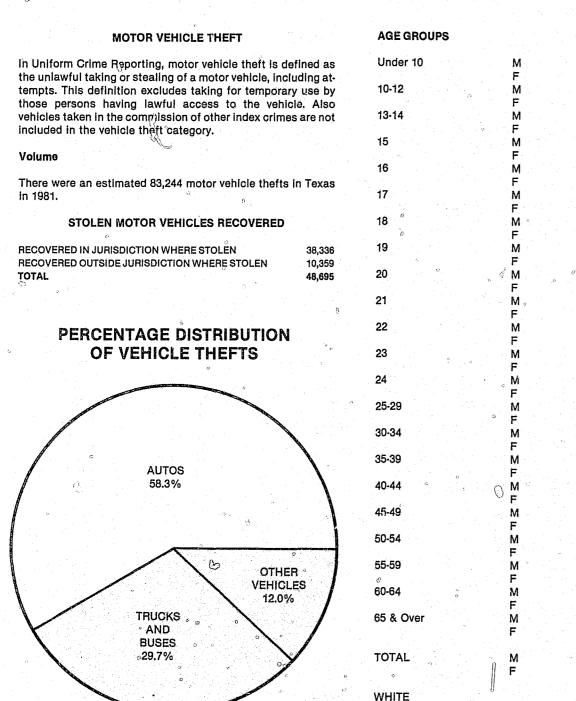
فيستحكم ويشوا ساليه وجدوره الجا جادروان المسادقة ووجع

ny is primarily a	20
differ in volume fered in a given	21
	22
	23
counted for an When average is category, the	24
nat a portion of	25-29
the victims, but of by arrest and	30-34
ics on such pro- rially reduce the	35-39
s category, par- nall, never come	40-44
	45-49
	50-54
	55-59
	60-64
	65 & Over
FROM IILDINGS 14.6%	³ TOTAL
SHOPLIFTING	WHITE BLACK OTHERS
"	Ethnic ori
BICYCLES	
	FROM N-OPERATED MACHINES 1.0%
PURSE-SN	ATCHING
and the second sec	01

21

AGE GROUPS	NUMBER ARRESTED
Under 10 M	806
F 10-12 M	170 2859
	2059 868
13-14 M	4776
ė – – – – – – – – – – – – – – – – – – –	1799
15 M	3241
16 F	1159 3642
F	1273
17 M	3712
F	1533
18 M	4365
19 M	1692 3551
F	1582
20 M	3255
F	1388 () 2973
21 M	2010
22 F	1396 2640
F F	1240
23 M	2476
F	1225
24 M Sector M Sector M	2234 1113
25-29 M	8722
F	4496
30-34 M	5447
F	2933
35-39 M F	3254 1924
40-44 M	2310
F	1311
45-49 M	1627
50-54 F	954
50-54 M F	1210 797
55-59 M	839
	587
60-64 M	519
F 65 & Over M	ط08 ۲۹۵
35 & Over M	762 480
TOTAL M	65220
Fair Andreas Fair Andreas	30328
WHITE	69990
BLACK	24855
DTHERS	703

igin of above when known - 70.7% non Hispanic.



der 10	М	25
12	F M	6 105
14	F M	14 638
	F	121 🤉 🕤
	M F	110
	M F	837 79
and the second	Μ	688
Ö .	F M	55 666
0	F M	67 556
с. Д	F	54
- ⁴	F	513 43
	M , F	436 65
	M F	386
ii s	Μ	48 350
	F M	30 335
9	F M	29 1204
4	F	94
4	M F	664 67
9	M F	412 40
4	M	241
9	F	24 199
4	F	10 121
	F	9
9	Matter and the second s	72 4
4	M F	13 1
Over	M	45
	F.	3
AL	Main and Anna Anna Anna Anna Anna Anna Anna	9160 973

teste and service and service in the

NUMBER ARRESTED

Ethnic origin of above when known - 74.6% non Hispanic.

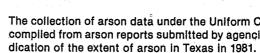
BLACK

OTHERS

7707

2409

17



PROPERTY CLASSIFICATION

- A. Single Occupancy Residental: Houses, Townhouses, Duplexes, Etc.
- B. Other Residential: Apartments, Tenements, Flats, Hotels, Inns, Domitories, Boarding Houses, Etc.
- C. Storage: Barns, Garages, Warehouses, Etc. 0 0
- D. Industrial/Manufacturing
- E. Other Commercial: Stores, Restaurants, Offices, Etc.
- F. Community/Public: Churches, Jails, Schools, Colleges, Hospitals, Etc.
- G. All Other Structure: Out Buildings, Monuments, Buildings Under Construction, Etc.
- TOTAL STRUCTURE
- H. Motor Vehicles: Automobiles, Trucks, Buses, Motorcycles, Etc.: UCR Definition
- I. Other Mobile Property: Trailers, Recreational Vehicies, Airplanes, Boats, Etc.

- TOTAL MOBIL
- J. Total Other: Crops, Timber, Fences, Signs, Etc.
 - GRAND TOTAL








ARSON

The collection of arson data under the Uniform Crime Reporting Program began during 1979. The information below was complied from arson reports submitted by agencies representing 97.7% of the state population and is published as an in-

ACTUAL OFFENSES	OFFENSES CLEARED	CLEARANCES INVOLVING UNDER 18		EST. VALUE OF PROPERTY DAMAGE
2531	581	179	571	\$26,518,936
		12 13	₽ >	
936	216	75	142	\$11,606,134
500	90	45	56	\$ 6,597,068
94	14	2	2	\$ 5,038,876
768	115	23	25	\$22,547,812
370	121	72	7	\$14,053,443
		0		
212	40	18	41	\$ 1,468,370
5411	1177	414	" 844	\$87,830,639
	 			¢
1821	173	23		\$ 5,317,896
		ġ		
151	13	6	an a	\$ <mark>953,86</mark> 4
1972	186	29	 March 1999 March 1999 March 1997 /ul>	\$ 6,271,760
1041	186	139		\$ 382,331
8424	1549	582	844	\$94,484,730
	1. The second			

TEXAS **CRIME CLOCK** 1981



D

one VIOLENT CRIME every 634 minutes

one PROPERTY CRIME every 39 seconds

one MURDER every 3 hours 36 minutes

one FORCIBLE RAPE every 1 hour 17 minutes

> one ROBBERY every 18 minutes.

one AGGRAVATED ASSAULT every 13 minutes

> one BURGLARY every 2 minutes

one LARCENY-THEFT every 70 seconds

one MOTOR VEHICLE THEFT every 6 minutes

The crime clock should be viewed with care. Being the most aggregate representation of UCR data, it is designed to convey the annual estimated crime experience by showing the relative frequency of occurrence of the Offenses. This mode of display should not be taken to imply a regularity in the commission of the Offenses; rather, it represents the annual ratio of crime to

The number of offenses shown in this publication were estimated from reports submitted to the Texas Uniform Crime Reporting Bureau by law enforcement agencies representing over 90% of the State's population. Traditionally, previous publications on Crime in Texas have estimated crime in non-reporting jurisdictions based on an average of the reporting agencies in the same population group or by projecting yearly totals from agency reports covering less than 12 months. Therefore the number of offenses below were estimated for 100% of the state's population.

TEXAS ESTIMATED CRIME INDEX: 1972 - 1981

YEAR	POPULATION		MURDER	RAPE	ROBBERY	AGG. ASSAULT	BURGLARY	THEFT	MTR. VEH. THEFT	
1972	11,649,000	NUMBER RATE	1,435 12.3	2,767 23.8	13,774 118.2	22,903 196.6	140,573 1,206.7	89,534 768.6	38,363	TOTAL 309,349
1973	11,794,000	NUMBER RATE	1,501 12.7	3,006 25.5	16,765 142.1	23,723 201.1	149,358 1,266.4	241,904 2,051.1	329.3 40,954 347.2	2,655.6 477,211
1974	12,050,000	NUMBER RATE	1,646 13.7	3,521 29.2	19,420 161.2	21,931 182.0	184,562 1,531.6	289,900 2,405.8	44,787 371.7	4,046.2 565,767
1975	12,237,000	NUMBER RATE	1,639 13.4	3,430 28.0	20,076 164.1	22,658 185.2	0 203,821 1,665.6	362,665 2,963.7	47,386 387.2	4,695.2 661,675 5,407.2
1976 1977	12,487,000	NUMBER RATE	1,519 12.2	3,666 29.4	17,352 139.0	21,885 175.3	193,280 1,547.8	400,767 3,209.5	43,871 351.3	682,340 5,464.4
1978	12,830,000	NUMBER RATE	10.0	4,338 33.8	19,552 152.4	26,714 208.2	205,672 1,603.1	383,451 2,988.7	51,018 397.6	692,450 5,397.1
1979	13,014,000 13,385,000	NUMBER RATE	1,853 14.2	4,927 37.9	21,395 164.4	28,475 218.8	209,770 1,611.9	398,923 3,065.3	57,821 444.3	723,164 5,556.8
1980		NUMBER RATE	2,226 16.6	6,028 45.1	25,636 191.5	33,909 253.3	239,263 1,787.5	411,555 3,074.7	72,687 543.0	791,304 5,911.7
1981	14,169,820 14,775,000	NUMBER RATE	2,389 16.9	6,694 47.2	29,532 208.4	39,251 277.0	262,332 1,851,3	450,209 3,177.2	79,032 557.7	869,439 6,135.7
	ι η , <i>ι ι</i> ο,υυυ	NUMBER RATE	2,438 16.5	6,816 46.2	28,516 193.3	40,673 275.7	275,652 1,868.2	454,210 3,078.3	83,244 564.2	891,549 6,042.4

1. Sources for the 1972-1978 information: Crime in the United States Federal Bureau of Investigation, Washington, D.C. The 1979 and 1980 crime figures were estimated by the DPS/UCR Bureau. Population from Bureau of Census provisional estimates as of July 1, except 1980 census, it should be noted that the Census Bureau in 1982 revised all of the above population estimates upward. The 1980 Texas popula-2. Rate per 100,000 population.

ESTIMATED CRIME IN TEXAS

TEXAS CRIME SUMMARY

the state of the

a series in the second second

.

فيحار فينحا بغابنا ارتجأ تهتجر روافرهند

ESTIMATED CRIME STATE TOTAL

	January- December)) 1980	January- December 1981	
OFFENSES	ESTIMATED OFFENSES	ESTIMATED OFFENSES	PERCENT Change
Murder	2,389	2,438	+ 2.0%
Rape	6,694	6,816	+ 1.8%
Robbery	29,532	28,516	- 3.4%
Aggravated Assault	39,251	40,673	+ 3.6%
Burglary	262,332	275,652	+ 5.1%
Larceny-Theft	450,209	454,210	+ 0.9%
Motor Vehicle Theft	79,032	83,244	+ 5.3%
TOTAL	869,439	891,549	+ 2.5%

26

URBAN CRIME IN TEXAS January-December 1981


Estimated from UCR data reported by 483 Police Departments representing 96.8% of the Urban population. Includes campus crime and D/FW Airport.

Offense	Estimated Offenses	
Murder	2,017	
Rape	5,935	
Robbery	26,819	
Aggravated Assault	35,117	
Burglary	237,148	
Larceny-Theft	415,259	
Motor Vehicle Theft	73,754	
TOTALS	796,049	

RURAL CRIME IN TEXAS January-December 1981

Compiled from actual UCR data reported by 254 Sheriffs' Of-fices representing 100% of the Rural population.

Offense	Known Offenses Reported
Murder	421
Rape	881
Robbery	1,697
Aggravated Assault	5,556
Burglary	38,504
Larceny-Theft	38,951
Motor Vehicle Theft	9,490
TOTALS	95,500





CITIES OVER 100,000 POPULATION - 15 January-December 1981

Number of reporting agencies - 15. Estimates are based on UCR reports representing 93.1% of the population. (Missing Reports - 3)

Offense	Estimated Offenses
Murder	1,548
Rape	4,567
Robbery	22,463
Aggravated Assault	21,456
Burglary	160,850
Larceny-Theft	249,916
Motor Vehicle Theft	56,388
TOTALS	517,188
3	

CITIES 50,000 TO 100,000 POPULATION - 16 January-December 1981

Number of reporting agencies - 16 with 100% population represented by UCR reports.

> Estimated Offenses

163

505

1,825

3,942

24,397

50,917

88,647

6,901

Murder	
Rape	
Robbery	
Aggravated Assault	
Burglary	
Larceny-Theft	
Motor Vehicle Theft	

TOTALS

Offense

CITIES 25,000 TO 50,000 POPULATION - 23 0 January-December 1981

Number of reporting agencies - 23 with 100% represented by UCR reports. (D/FW Airport Incl

Offense

Known Off Rep

Murder Rape Robbery Aggravated Assault Burglary Larceny-Theft Motor Vehicle Theft

TOTALS

URBAN CRIME BY POPULATION GROUPS

CITIES 10,000 TO 25,000 POPULATION - 99 January-December 1981

Number of reporting agencies - 99. 100% of population represented by UCR reports.

Offense	Known Offenses Reported
Murder	140
Rape	308
Robbery	1,173
Aggravated Assault	4,621
Burglary	22,204
Larceny-Theft	48,342
Motor Vehicle Theft	4,716
TOTALS	81,504

CITIES 2,500 TO 10,000 POPULATION - 219 January-December 1981

Number of reporting agencies - 219. 100% of population represented by UCR reports.

Offense	Known Offenses Reported
Murder	86
Rape	192
Robbery	460
Aggravated Assault	2,409
Burglary	12,164
Larceny-Theft	22,313
Motor Vehicle Theft	2,389
TOTALS	40,013

CITIES UNDER 2,500 POPULATION January-December 1981

6 of population cluded)	Number of reporting agencies - reports representing 98.7% o Reports - 12)	
ffenses		
eported	Offense	Known Offenses Reported
70		
326	Murder	9
815 2,328	Rape Robbery	61
15,322	 Aggravated Assault 	255
33,788	Burglary	1,286
2,938	Larceny-Theft	2,472
	Motor Vehicle Theft	258
55,587		
	TOTALS	4,370

RURAL CRIME BY POPULATION GROUPS

التواصيصان عروا فالصريح برجا بالمعاديهم فالرار الدارية فتعوله فتخبه الريمان

COUNTIES OVER 100,000 POPULATION - 3 January-December 1981

Number of reporting agencies - 3, 100% of the population represented by UCR reports.

Offense	Known Offenses Reported
Murder	105
Rape	289
Robbery	916
Aggravated Assault	1,414
Burglary	13,516
Larceny-Theft	11,389
Motor Vehicle Theft	5,185
TOTALS	32,817

COUNTIES 25,000 TO 100,000 POPULATION - 27 January-December 1981

Number of reporting agencies - 27. 100% of the population represented by UCR reports.

Offense	 Offenses Reported
Murder	101
Rape	281
Robbery	 362
Aggravated Assault	1,998
Burglary	10,848
Larceny-Theft	10,769
Motor Vehicle Theft	1,887
TOTALS	26,246

2.

CAMPUS CRIME

January-December 1981

Compiled from UCR reports from 34 College and University Police Departments.

Offense	 Offenses Reported
Murder	1
Rape	11
Robbery	22
Aggravated Assault	106
Burglary	925
Larceny-Theft	7,511
Motor Vehicle Theft	164
TOTALS	8,740

28

COUNTIES 10,000 TO 25,000 POPULATION - 71 January-December 1981

Number of reporting agencies - 71. 100% of the population represented by UCR reports.

Offense	Known Offenses Reported
Murder	132
Rape	177
Robbery	262
Aggravated Assault	1,221
Burglary	8,834
Larceny-Theft	9,596
Motor Vehicle Theft	1,417
TOTALS	21,639

COUNTIES UNDER 10,000 POPULATION - 153 January-December 1981

Number of reporting agencies - 153, 100% of population represented by UCR reports.

Offense	Known Offenses Reported					
Murder	83					
Rape	134					
Robbery	157					
Aggravated Assault	923					
Burglary	5,306					
Larceny-Theft	7,197					
Motor Vehicle Theft	1,001					
TOTALS	14,801					

appreciation: Amarillo PD Austin PD Beaumont PD Bell Co. SO Belton PD

Harlingen PD Houston PD Big Spring PD Hurst PD Brownwood PD Killeen PD Corpus Christi PD Lubbock PD Dallas PD Marshall PD El Paso PD McAllen PD

Farmers Branch PD Montgomery Co. SO Harker Heights PD Sherman PD Temple PD Victoria PD Waco PD

SUMMARY OF 1981 CHILD SEXUAL ABUSE OFFENSES

The population represented by this survey was 5,206,800 or 35.3% of the state total.

The number of child sexual abuse cases reported by the agencles above during 1981 was 2750. Based on the percentage of population covered by the sample survey the estimated number of offenses reported to police would project to 7790.

In 48% of the above offenses, the victim did not know the identity of the offender. In the other 1430 cases 30% of the offenders were related to the victim.

78% of the victims were white and within that racial group 84.5% were female. 33.2% of the female victims were of Hispanic origin while 31.6% of the white male victims were Hispanic.

21.6% of the victims were black with 86.6% of them female.

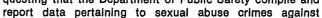
Other races accounted for .4% of the victims.

Age Data

The highest percentage (12.4%) of the female victims were 14 years of age. 11% were 13 years old, 10% 15 years old, 10% were 12 and 9% were 16. The highest percentage (also 12.4%) of the male victims were 11 years old, 10% were 9 years old and 9% were 13 years old.







Galveston PD

CHILD SEXUAL ABUSE

SPECIAL SURVEY

The 66th Texas Legislature passed a concurrent resolution requesting that the Department of Public Safety compile and children. The DPS Uniform Crime Reporting Bureau was assigned the responsibility of implementing procedures to collect such information. In order to expedite the effort it was decided that rather than ask all agencies to provide detailed data on child sexual abuse cases reported to law enforcement a cross section of agencies would be selected and invited to participate. The following agencies provided data in 1981 and their cooperation in this special project is acknowledged with

> Morgans Pt. Resort Nolanville PD San Antonio PD Taylor Co. SO Wharton PD

Injuries:

While there were no deaths reported among the 2750 victims in the 1981 survey, there was physical injury to 7% of the victims. Thirteen of the victims became pregnant and eighteen of the victims contacted veneral disease.

Locations:

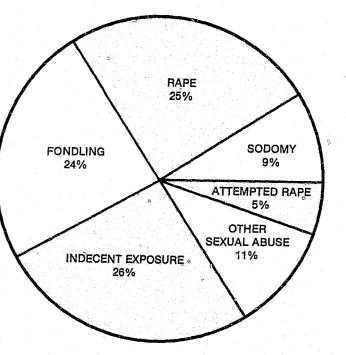
Thirty nine percent of the offenses occurred at the victim's residence, 10% at the residence of the offenders, 11% within other types of structures, 19% on public streets, 10% in other outdoor locations, 8% in motor vehicles and the location was undetermined in 3% of the cases.


Offenders:

69.4% of the identified offenders were white with 37% of the white offenders being of Hispanic origin, 30.1% of the offenders were black and the remaining .5% were of other races.


The highest percentage (24.7%) of the known offenders were in the 16-20 age range with the 26-30 age groups ranking second at 16.7%.

CHILD SEXUAL ABUSE OFFENSES BY TYPE









CONTRIBUTING AGENCIES AND POPULATION

BUTING AGENCIES	· ·	POPULATION COVERED				
offices epartments & Universities	254 449 34	• - Rural 100% City 96.8%				
 2	737	State 97.2%				

MONTHS ON FILE

Several agencies never previously participating in Uniform Crime Reporting began contributing data at various intervals during the year. Also some late reports were still in the process of being validated at the time this annual Crime Report was finalized.

0

Every effort has been made to ensure the validity and accuracy of the information from individual agencies published in this section. The data contained in this report should not be used for the purpose of evaluating or comparing the effectiveness of law enforcement agencies. It is presented as an unbiased effort to identify the extent of major crime in urban and rural Texas.

TEXAS INDEX CRIME OFFENSES BY CONTRIBUTOR

	Months	Déurdor	Bano	Pabhani	Aggravated	Buralony	l oroonv	Motor Vehicle Theft	TOTAL CRIMI INDE
AUDEDOANI AA	On File	Murder	Rape	Robbery	Assault	Burglary	Larceny		
ANDERSON CO	10	7	6	10	87	268	632	<u>/ 65</u>	107
Sheriff's Off.	12	4	3	1	4	71	80	13	17
Palestine	12	3	3	9	83 "	197	552	52	89
ANDREWS CO		0 /			26	93	275	20 -	41
Sheriff's Off.	12	0	2	0	8	43	143	16	21
Andrews	12	0	0	0		<u>)</u> 50	132	4	20
		4		40		o 826	1394	116-	256
Sheriff's Off.	12	3	11	7	45	234	180	18	49
Diboll	12	0	4	6	35	82	= 124	10	26
Lufk/n	12	<u>1</u>	9	27	76 //		1090		2 180
ARANSAS CO		• 0	6	7		<u>р</u> 158	273	36	53
Sherlff's Off.	12	0	5	5	31	90	141	21	29
Rockport	12	. 0	1	2	25	68	132	15	24
ARCHER CO	. C	1	u 1	1	3	59	55	10	13
Sheriff's Off.	12	1	1	1	3	59	55	10	13
Holliday	*) J			
ARMSTRONG CO	5	0	0	0	1 .	8	26	1	3
Sheriff's Off.	12	0	0	0	1	8	26	1	3
ATASCOSA CO	<i>r</i>	30"	1	5	33 "	98	126	22	28
Sheriff's Off.	12	2	1	3	11	56	67	8	14
Pleasanton	12	1	0	2	15	41	58	14	13
Poteet	6/*	0	0	0	7	1	1	0	
AUSTIN CO		2	2	5	36	99	99	32	27
Sheriff's Off.	12	1	1	0	10	39	24	9	
Beliville	12	1	0	1	7	15	6	4	3
Sealy	12	0	1	4	19	45	69	19	15
BAILEY CO		1	0	0	19		184	9	26
Sheriff's Off.	12	0	0	0	2	14	22	4	4
Muleshoe	12	1	0	0	17	41	162	5	22
B/ DERA CO		0	2	0	4	70	66	7	14
Sheriff's Off.	12	0	2	0	4	70	66	7	14
BASTROP CO	12	2	2	a 8 ⁴ a	31	240	280	24	58
Sheriff's Off.	12	0	1	1 1	8	82	67	3	16
		1	0	0		47	53	4	
Bastrop	12 12				6				11
Elgin		0	. 0	7	7	66	100	13	19
Smithville	12	1	1	0	10	45	60	4	12
BAYLOR CO		0	1	° 1	<u>, 10</u>	43	66	5	12
Sheriff's Off.	12	0	1	1	10	43	66	5	12
Seymour REF CO	ئى 2 يەدەب سىر بىمە . ·								
		3	3	<u>,7</u>	14	248	333	49	65
	12	3	0	0	8	73	587	10	15
Beeville	12	0	3	7	6	175	275	39	50
BELL CO	1997 - 1997 -	17	104	238 _	。 383	2636	5326	427 。	912
Sheriff's Off.	12	1	11	16	87	262	419	75	87
Belton	12	0	3	4	<u>ୁ ନ</u> 9 ି	123	246	17	40
Harker Heights	12)	1	4	8	× ⁷ 18	103	272	23	. 42
Killeen	12	8	60	162	244	1494	2686	196	485
Morgans Point Resort	12	1	0	0	0	14	22	0	3
Nolanville	12	. 1	0	0	1	5	11	0	° 1
Temple	12	5	26	46	24	635	1670	116	252
BEXAR CO		203	435	1939	2540	23014	36638	5336	7010
Sheriff's Off.	ं 12	14	43	66	184	2038	2025	233	460
Alamo Heights	12	0	0	10	6	67	192	14	28
Balcones Heights	12	0	2	8	16	116	396	55	59
Castle Hills	12	0	2	2	3	61		8	20

•

0

	BEXAR CO continued	Months On Flie
	Converse	12
	Hollywood Park	12
	Kirby	12
	Leon Valley	12
	Live Oak	12
	Olmos Park	12
	San Antonio	12
	Selma	12
	Terrell Hills	12
	Universal City	
		12
	UT Health Sci. Ctr.	12
	UT San Antonio	12
	Windcrest	12
	BLANCO CO	
	Sheriff's Off.	12
	Blanco	12
	BORDEN CO	
	Sheriff's Off.	12
	BOSQUE CO	0
	Sheriff's Off.	12
	Clifton	12
	Valley Mills	12
		ù D
	Sheriff's Off.	12
	De Kalb	12
	Hooks	12
	New Boston	12
	Texarkana	12
	And the second sec	
	Wake Village	12
	BRAZORIA CO	
	Sheriff's Off.	12
	Aivin	12
	Angleton	12
	Clute	12
	Freeport	12
	Lake Jackson	12
	Pearland	12
	Richwood	12
	Surfside Beach	12
	Sweeny	12
	West Columbia	12
	BRAZOS CO	
	Sherlff's Off.	12
	Bryan	12
	College Station	12
		12
æ.	Texas A&M Univ.	12
	BREWSTER CO	
	Sheriff's Off.	/ 12
	Alpine	12
	Sul Ross Univ.	12
	BRISCOE CO	
	Sheriff's Off.	12
	BROOKS CO	
	Sheriff's Off.	12
	Falfurrias	12
	BROWN CO	
	Sheriff's Off.	12

N

- 6 3

34

Murder	Rape	Robbery	Aggravated Assault	Burglary	Larceny	Motor Vehicle Theft	TOTAL CRIME INDEX
0	1 nape 2	1	1	40	105	8	157
0	2	0	2	14	37		56
0	<u> </u>	1	21	78	126		239
0	2	5	7	138	359	26	537
0	0	0	10	66	147	20	243
1	2	2	1	31	40	4	81
185	376	1835	2255	20080	32411	4893	62035
0	0	0	2	6	14	3	25
00	0	3	4	85	76	6	174
3	2	3	26	133	279	36	482
0	0	0	0	2	61	0	63
0	0	0	0	• 0	130	1	131
0	0	3	2	59	111	17	192
1	0	1	6	35	25	6	74
1	0	1	5	34	25	3	69
0	0	0	1	1		3	5
Ō	0	0	2	0	0	0	2
0	0	0	2	0	0	0	2
0	0	2	22	113	111	9	257
	in the second	the second s		······		منتقص والمستشهر المش	المعينية والمتجرب كالمعار
0	0	2	13	90	91	8	204
0	0	0	5	17	12	. 1	35
0	0	0	4	6	8	0	18
5	29	46	319	703	2093	171	3366
1	10	6	47	150	213	38	465
0	ป	0	4	8	11	1	24
0	0	1	5	16	68	3	93
0	0	1	3	17	92	3	116
4	19	38	257	496	1630	124	2568
00	0	0	3	16	79	2	100
16	43	95	325	1795	3556	471	6301
10	17	19	70	570	603	126	1416
0	1	10	40	195	536	88	870
0	2	7	67	106	265	29	476
0	5	J	- 21	151	399	39	620
4	o 5	29	76	294	620	72	1100
0	7		13	131	482	31	671
0	1	14	19	223	403	68	728
0	0	0	3	14	58	5	80
1	3	3	7	24	35	9	82
0	2	0	1	29	80	4	116
0	0	1	8	58	75	0	142
14	33	89	362	2127	00 4038 Y	363	7026
3	3	4	16	159	218	26	429
9	23	63	/ 155	1037	1882	197	3366
2	7	21	188	841	1054	116	2229
0	0	1	3	90	884	24	1002
1	2	0	16	54	136	<u> </u>	218
	1	0	6	5		4	
0					10		26
1	1	0	10	27	106	3	148
0	0	0	Ö	22	20	2	44
0	0	0	0	4	13	• 0	17
0	0	0	0	4	13	<u>.</u>	17
2	1	0	22	85	53	1.	164
1	្រា	0	19	22	16	0	59
1	0	0	3	63	37	1	105
6	9	11	44 ° °	386	870	87	1413
3	7	2	33	101	124	15	285
-	•	_					

35

.

	Months			_	Aggravated			Motor Vehicle	
BROWN CO continued	On File	Murder	Rape	Robbery	Assault	Burglary	Larceny	Theft	INDEX
Bangs	12	.0	0	0	0	2	12	2	16
Brownwood	12	3	2	9	11	283	734	70	1112
BURLESON CO		2	5 -	1	32	142	147	42	371
Sheriff's Off.	12	.2	3	1	15	84	73	27	205
Caldwell	12	0	1	0	12	27	49	13	102
Somerville	<u>12</u>	0	<u>1</u>	0	5	31	25	2	64
BURNET CO	С. С		1	<u> </u>	21	136	\$ 223	14	399
Sheriff's Off.	12	1	0	1	99	84	90	6	191
Bertram	12	0	0	0	0	1	2	0	3
Burnet	12	0	1	2	9	25 ₀	43	4	84
Marble Falls	<u>`</u> _12	0	0	0	3	26	88	4	121
CALDWELL CO	6	` 3 。	<u> </u>	10	62 💮	217	o 282	² 31	608
Sheriff's Off.	12	1	0	1 0	0	40	31	9	82
Lockhart	12	0	2	· 6	38	96	167	11	320
Luling	12	2	1	3	24	81	84	11	206
CALHOUN CO		6	1	3	62	184	469	39	764
Sheriff's Off.	1,2	5	0	0	10	<i>©</i> 96	69	12	192
Port Lavaca	12	1	1	3	52	88	400	27	572
CALLAHAN CO		1	0	0	9	41	65	6	^ນ 122
Sheriff's Off.	12	1	0	0	9	41	65	6	122
CAMERON CO		10	45	168	759	, 4205	6756	1480	13423
Sheriff's Off.	12	2	8	6	203	608	284	71	1182
Brownsville	12	3	26	125	361	2099	3863	1024	7501
Harlingen	12	4	7	32	121	902	1891	291	3248
La Feria	12	0	0	0	1	29	20	0	50
Los Fresnos	12	1	0	0	2	24	15	. 1	43
Port Isabel	12	0	0	0	8	30	65	1	104
San Benito	12	0	4	4	47	413	455	62	985
South Padre Island	12	0	0	1	16	100	163	30	310
CAMP CO		3	1	1	2	89	83	10	189
Sheriff's Off.	12	1	1	1	0	57	40	2	102
	12	2	0	0	2	32		2	87
Pittsburg CARSON CO	12	2				a second and the second se	43		
			0	2		37	25	. 6	71
Sheriff's Off.	12	0	0	2	1	37	25	6	71
CASS CO		1	1	7		124	196	26	398
Sheriff's Off.	12	0	1	4	<u>جَمَدَ (</u> 30	83	104	20	242
Atlanta	12	1	0	3	13	41	92	6	156
CASTRO CO		1	0	0	17	51	139	11	219
Sheriff's Off.	12	0	0	0	1	27	46	4	78
Dimmitt	12	1	0	0	16	24	93	7	141
CHAMBERS CO	9 		6	16	45	176	222	33	503
Sheriff's Off.	12	5	6	16	45	176	222	33	503
CHEROKEE CO		2	1	7	24	302	· 462 *	37	835
Sheriff's Off.	12	1	1	1	0	115	137	7	262
Jacksonville	12	1	0	6	7	156	283	27	480
Rusk	12	0	0	0	17	31	42	3	93
CHILDRESS CO	а Н	• 0 ²	0	0	° 12	53	121	8	194
Sheriff's Off.	12	0	0	0	6	14	21	3	44
Childress	12	0	0	0	6	39		5	150
CLAY CO		1	2	5	23	o 130	169	24	354
Sheriff's Off.	12	1	2	5	23	130	169	24	354
Henrietta	*								
COCHRAN CO	9	0	3	1	9	9	64	9	95
Sheriff's Off.	12	0	3	1	9	9	64	9	95
Morton	*			 ©		· · · · ·		`	
COKE CO		1	0	0	0	65	44	3	113
Sheriff's Off.	12	1	0	0	0	65	44	3	113

	Months On File	Murder
COLEMAN CO	5	2
Sheriff's Off.	12	1
Coleman	12	1
COLLIN CO		9
Sheriff's Off.	12	3
Allen	12	0
Farmersville	12	0
McKinney	12	3
Plano	12	3
Princeton	12	0
Wylie	12	0
COLLINGSWORTH CO		0
Sheriff's Off.	12	0
Welling on	** **	
COLORADO CO	مانا به این از مانا محمد مسلم محمد محمد حرف	2
Sheriff's Off.	12	2
Columbus	12	0
Eagle Lake	12	0
COMAL CO	للمراقبة والمتحري المحرور المحرو	1
Sheriff's Off.	12	0
New Braunfels	12	1
COMANCHE CO	والمحافظ والمتحافظ والمحافظ والمحاف	1
Sheriff's Off.	12	1
Comanche	12	0
CONCHO CO Sheriff's Off.		1
COOKE CO	12	1
	40	<u> </u>
Sheriff's Off.	12	3
Gainesville CORYELL CO	12	1
Sheriff's Off.	<u>ه</u> 12	<u>1</u> 1
	12	0
Copperas Cove Fort Gates	*	<u> </u>
	12	0
Gatesville	12	ويرجعهم المنور الأربان
COTTLE CO Sheriff's Off.	12	1
Paducah	*	1
		1
CRANE CO Đ	12	1
Crane	12	0
CROCKETT CO	16	0
Sheriff's Off.	12	0
CROSBY CO	<u>ے۔</u>	1
Sheriff's Off.	12	1
Crosbyton	*	
Lorenzo	*	······
Rails	· •	្តែព
CULBERSON CO		0,,,
Sheriff's Off.	12	0
Van Horn	*	<u> </u>
DALLAM CO		2
Sheriff's Off.	12	2
Dalhart	12	2
DALLAS CO	16	337
Sheriff's Off.	12	4
Addison	12	40
	14	v
Balch Springs	12	0

the filler

lonths In File	Murder	Rape	Robbery	Aggravated Assault	Burglary	Larceny	Motor Vehicle Theft	TOTAL CRIME INDEX
5	2	1	0	19	45	79	7	153
12	1	1	0	6	21	40	6	75
12	1	0	0	13	24	39	1	78
	9	20	42	223	1883	3344	248	5769
12	3	8	9	47	322	256	27	672
12	0	1	1	10	59	123	9	203
12	0	0	0	1	28	51	1	81
12	3	3	17	61	399	790	78	1351
12	3	7	14	95	1041	2029	127	3316
12	0	1	0	2	11	43	2	59
12	0	;		7	23	52	4	87
<u> </u>	0	0	0	, i	46	73	1	121
12	0	0	0	1	46	73	1	121
*		0			40	73	I	121
				00		100	10	604
10	2	1	9	33	135	133	10	331
12	2	0	5	18	60	37	7	129
12	0	0	2	5	19	31	10	67
12	0	1	2	10	56	65	1	135
	1	7	20	80	495	810	63	1476
12	0	2	1	2	118	167	13	303
12	1	5	19	78	377	643	50	1173
	1	1	ំ ា1	18	64	85	7	177
12	1	1	1	9	32	68	6	118
12	0	0	0	9	32	17	1	59
	1	0	1	6	17	23	2	50
12	1	0	1	6	17	23	2	50
	° 4	1	12	28	297	369	56	767
12	3	1	2	15	99	<u>(18</u>	14	252
12	1	0	10	13	198	251	42	515
	1	2	6	62	361	709	60	1201
12	1	0	0	2	39	57	3	102
12	0	2	5	47	257	549	49	909
*								
12	0	0	1	13	65	103	8	190
	1	0	0	3	2	2	3	11
12	1	0	0	3	2	2	3	11
*		0						
	1	0	3	2	24	45	5	80
10	سنينا ومفاحي وتنتا ويتوافعهم		فستغاضب اغزاهم خباج سنصعاه	2	فحيب منعت أحماقك فالمعاطيات	and and a state of the second seco	عشبت استحصح وروبابط فالتعظ	
12	1	0	1	and the second	5	15	1	25
12	0	0	2	0	19	30	4	55
	0	1	0	9	43	135	16	204
12	0	1	0	9	43	135	16	204
	1	2	0	<u> </u>	54	51	1	110
12	1	2	0	1	54	51	1	110
*		·····			· · · · · · · · · · · · · · · · · · ·			
								. ۲۰۰۰ در است است ۲۰ ۰۰
. #	βņ.					وسيرس ومتهب الإستينية -		
	0,,,,	0	4	0	7	10	3	24
12	0	0	<u> </u>	0	7	10	3	24
*				······································		·····	·····	
	2	1	3	14	105	104	26	255
12	0	0	0	3	31	31	9	74
12	2	1	3	- 11	74	73	17	181
	337	1302	6011	6998	45846	83639	10268	154401
12	4	12	26	69	513	495	126	1245
12	0	0	17	6	190	597	61	871
12								

DALLAS CO continued	Months On File	Murder	Rape	Robbery	Aggravated Assault	Burglary	Larceny	Motor Vehicle Theft	TOTAL CRIME INDEX
Carrollton	12	0	<u>- napo</u> 4	15		737	1432	142	2370
Cedar Hill	12	0	7	1	43	104	205	21	381
Cockrell Hill	12	1	0	9	43	88	98	18	218
		1	0	2	7	39	36	5	90
Coppell Dallas	12	298	1121	5402	5928	34159	57112	7562	111582
		296	0	5402	····· ··· ··· ··· ··· ··· ··· ··· ···	185	432	27	659
Desoto	12				10			74	1383
Duncanville	12	1	3	15	12	405	873	<u> </u>	
Eastfield College	12	0	0	0	4	1	57		62
Farmers Branch	12	1	1	27	26	484	1129	131	1799
Garland	12	6	37	70	121	2125	4352	338	7049
Grand Prairle	12	6	41	106	233	1489	3362	499	5736
Highland Park	12	1	1	5	2	73	284	16	382
Hutchins	12	1	0	1	3	95	64	5	169
Irving	12	7	40	132	279	2087	5150	648	8343
Kleburg	*			· · · · · · · · · · · · · · · · · · ·					
Lancaster	12	1	6	10	<u>33</u>	201	400	28	679
Mesquite	12	3	17	66	105	1082	3203	334	4810
Richardson	12	3	7	75	21	1219	2631	163	4119
Richland College	12	0	0	1	2	5	103	1	112
Rowlett	12	0	0	1	13	101	109	6	230
Seagoville	*							· · ·	
Southern Meth. Univ.	° 12	1	1	0	0	43	294	6	345
University Park	12	1	0	17	18	180	672	27	915
UT Med School	12	0	0	0	1	2	103	2	108
UT Dallas	12	0	0	0	1	4	17	0	22
Wilmer	12	1	1	2	3	31	43	7	88
DAWSON CO		ð	3	3	20	107	339	24	496
Sheriff's Off.	12	0	1	1	3	33	69	11	118
	12	0	2	2	17	74		13	
Lamesa DEAF SMITH CO		0	2	2 6	11		270	13 27	378
			·	in the second		208	487	ستيسفين ومشيقا المست	839
Sheriff's Off,	12	0	0	0	15	75	99	7	196
Hereford	12	0	0	6	96	133	388	20	643
DELTA CO		0	0	0	6	25	54	2	87
Sheriff's Off.	12	0	0	0	6	25	54	2	87
DENTON CO		6	31	85	199	2132	4839	450	7742
Sheriff's Off.	12	2	7	12	59	348	274	75	777
Denton	12	3	16	52	67	863	2602	163	3766
Flower Mound	12	0	1	1	4	90	79	5	180
Lake Dallas 🧐	12	0	0	0	19	76	92	6	193
Lewisville	12	0	4	18	29	521	1142	172	1886
North Tex. St. Univ.	12	0	1	1	2	93	322	7	426
Pilot Point	12	0	1	0	3	, 19	16	5	44
Texas Woman's Univ.	12	0	0 0	1	0	2	29	0	32
The Colony	12	1	1	0	16	120	283	17	438
DEWITT CO		2	1	4	22	102	72	[©] 13	216
Sheriff's Off.	12	. 1	0	3	0	37	9	5	55
Cuero	12	1	0	1	21	64	60	6	153
Yorktown	12	0	1	0	1	1	3	2	8
DICKENS CO		0	1	0	11	46	28		
Sheriff's Off.	12	0	1	ينصبح فيتجمد ويتب	7			8	94
and the second	<u> </u>			0		41	27	6	82
Spur		0	0	0	4	5	1	2	12
DIMMIT CO		0	0	1	0	30	23	4	58
Sheriff's Off.	and the second se	0	0	1	0	30	23	4	58
Carrizo Springs	*								
DONLEY CO		0	1	1	9	47	67	4	129
Sheriff's Off.	12	0	1	1	9	46	61	4	122
Clarendon	3/*	0	0	0	0	1	6	0	7

and a state of the
 $\hat{\sigma}_{i,i} \in \mathcal{T}^{i}$

	Months On File	Murder	Rape	Robbery	Aggravated Assault	Burglary	Larceny	Motor Vehicle Theft	TOTAL CRIME INDEX
DUVAL CO		5	4	2		99	80	2	200
DUVAL CO Sheriff's Off.	12	5	2	2	8	78	48		144
	+		2	£					
Benavides	10	0		0	6	21	32	1	62
Freer	12	0	2	<u>v</u>	0		02		
San Diego					04	128	210	18	394
EASTLAND CO		1	2	4	31	23	39	8	80
Sheriff's Off.	12	1	1	1	7		82	5	150
Clsco	12	0	0	2	18	43	62	4	120
Eastland	12	0	0	1	4	52	27	<u>4</u>	4.
Ranger	12	0	1	0	2	10			· · · · ·
ECTOR CO		27	54	167	325	3052	5771	1003	10399
Sheriff's Off.	12	11	15	25	90	633	836	230	1840
Odessa	12	16	39	142	235	2419	4925	773	8549
UT Permian Basin	12	0	0	0	0	0	10	0	1(
EDWARDS CO	¢	0	0	0	2	4	6	0	1/
Sheriff's Off.	12	÷0	0	0	2	4	6	0	1:
ELLIS CO		7	11	35	300	666	1235	107	236
Sheriff's Off.	12	4	6	15	76	269	220	28	618
Ennis	12	2	3	12	43	167	392	32	65
Midlothian	12	0	0	0	2	20	47	6	7
Red Oak	12	0	0	0	2	14	60	1	7
Waxahachie	12	1	2	8	177	196	516	40	940
EL PASO CO		36	231	891	2548	7653	17330	2171	3086
Sheriff's Off.	12	1	26	18	133	387	438	99	110
Anthony	12	0	0	2	10	29	45	5	9
El Paso	12	35	205	871	2399	7140	16568	2057	2927
El Paso Comm. College	12	0	0	0	5	46	120	4	17
// · · · · · · · · · · · · · · · · · ·	12	0	0	0	1	51	159	6	21
ERATH CO	14	0	1	4	9	180	379	27	60
Sheriff's Off.	12	0	0	0	2	66	82	9	15
	12	0	0	1	0	9	10	1	2
Dublin	12	0	1	3	7	105	287	17	42
Stephenville	14				17	71	108	= 5	20
FALLS CO		3	1	4	16	31	50	3	10
Sheriff's Off.	12	3	0	3				<u> </u>	
Marlin	12	0	1.	1	1	40	58	2	10
Rosebud									
FANNIN CO		0	1	5	14	169	177	37	40
Sheriff's Off.	12	0	1	4	3	126	53	<u> </u>	21
Bonham	12	0	0	1	11	43	124	13	19
FAYETTE CO		0	1	2	11	79	77	8	17
Sheriff's Off.	12	0	1	2	11	79	.77	8	17
La Grange	*		٩.						
FISHER CO		0	3	0	15	41	24	<u> </u>	8
Sheriff's Off.	12	0	2	0	1	20	12	1	3
Rotan	12	0	1	0	14	21	12	3	5
FLOYD CO		0	0	1	4	38	53	6	10
Sheriff's Off,	12	0	0	0	2	26	36	. 4	6
Floydada	#				· · · · · · ·				
Lockney	12	0	0	1	2	12	17	0 2	3
FOARD CO		0	0	0	0	. 2	10	0	1
Sheriff's Off.	12	0	0	0	0	2	10	0	1
FORT BEND CO		19	25	86	270	1759	2237	280	467
Sheriff's Off.	12	19	11	23	104	837	753	124	186
ككم والمستحدث والمستحد المستحد المستحم والمستحد المستحم والمستحد والمستحد والمستحد والمستحد والمستحد والمستحد والمستحد والمستحم والمستحد والمستحد والمستحم والمستحم والمستحد والمستحم والمستح	12	2	3	13	43	274	411	34	78
Missouri City		0			18	14	411	34	
Needville	12 12	4	0	1 407		177	183	19	40
Richmond									

ورسهار منظرف المحافر من القصر مرتبع منظرفين المحافر من القصر

38

39

Months		_		Aggravated			Motor Vehicle	TOTAL
								INDEX
and the second								354
12						·····		115
	i i i i i i i i i i i i i i i i i i i	the second second		and provide a second data and a second data a second d				93
12								93
	ويعاضبون كمتماصية			معصينا أمعطينية أمعاصتهما أتستنب				298
	·							250
6/*								48
	1		بيعاني والمتحدية أخاص والمستتحد والمستتحد والمستتحد والمستتحد والمستتحد والمستتحد والمستتح	and the second		A second s		120
					and the second		······	73
12	0	0			16			47
	4	4	3	18	85	257	26	397
12	2	2	<i>ं</i> 1	1	29	129	16	180
12	0	1	1	9	17 ະ	- 12	4	44
12	2	1	1	8	39	116	6	173
	27	123	402	996	4108	6823	1186	13665
12	3	21	15	123	501	675	166	1504
12	0	0	6	15	144	189	17	371
12	16	54	277	631	1860	2781	585	6204
12	2	4	4	25	128	109	13	285
	0	0	0	0	4	12	0	16
	· · · · · · · · · · · · · · · · · · ·		18	25	203	238	31	522
· · · · · · · · · · · · · · · · · · ·					·			1049
								285
								11
								3238
								180
								120
	U	1	4	8	40	60	2	120
	فكرية كريت أخاكر		and the second secon	and the second secon				228
							······	107
12								121
				and the second				3
12								3
	the second s		يصيب فكميت بتعقيب بالم			and the second se	and the second	58
	0	0		33			1	26
12	11	0		1	16	13	1	32
	1	4	15	15	153	243	18	449
12	0	1	10	3	71	126	16	227
12	1	3	5	12	82	117	2	222
	0	5	9	149	281	749	57	1250
12	0	0	1	1	31	46	4	83
12	0	5	8	148	250	703	53	1167
	6	25	67	246	1568			5066
12	1	6	8		436	394		938
*								
12	3	12	32	137	457	935	67	1643
*								1040
12		7	27	50	826	1564	105	2400
*			61		030	1004	100	2400
10	<u> </u>	0	<u>^</u>	F		00		07
								85
			and the second	the second s				5999
				the second s				794
12			······································					316
<u>12</u> 12	2	41	<u> </u>	<u> </u>	<u>183</u> 1225	<u>376</u> 2271	62 319	634 4131
	On File 12 12 12 12 12 6/* 12 12 12 12 12 12 12 12 12 12	On File Murder 12 0 12 1 12 1 12 1 12 1 12 1 12 1 12 1 12 1 12 1 12 1 12 0 12 2 12 0 12 2 12 0 12 2 12 0 12 1 12 0 12 1 12 0 12 0 12 0 12 0 12 0 12 0 12 0 12 0 12 0 12 0 12 0 12 0 12 0	On File Murder Rape 12 0 4 12 0 0 1 0 1 12 1 0 12 1 0 12 1 0 12 1 0 12 1 0 12 1 0 12 1 0 12 1 0 12 0 0 12 2 2 12 0 1 12 2 1 12 0 0 12 1 6 12 1 7 12 0 0 12 1 7 12 0 0 12 0 1 12 0 1 12 0 0 12 0 0 12	On File Murder Rape Robbery 12 0 4 8 12 0 0 1 1 0 2 12 1 0 2 12 1 4 5 12 1 4 5 6/* 0 0 0 12 1 0 0 12 0 0 0 12 0 0 0 12 0 1 1 12 2 1 1 12 0 1 1 12 0 0 6 12 3 21 15 12 0 0 6 12 1 6 18 12 0 0 0 12 0 0 0 12 0 0 0 12<	On File Murder Rape Robbery Assault 12 0 0 1 5 1 0 2 6 12 1 0 2 6 12 1 0 2 6 12 1 4 5 21 12 1 4 5 21 12 1 0 0 14 10 0 10 19 12 1 0 10 10 12 0 0 10 10 12 2 1 1 8 12 0 0 0 10 12 2 1 1 8 12 0 0 6 15 12 1 1 18 19 12 0 0 0 0 12 0 0 0	On File Murder Rape Robbery Assault Burglary 12 0 4 8 3 111 12 0 0 1 5 46 1 0 2 6 31 12 1 0 2 6 31 12 1 4 5 21 89 12 1 4 5 17 74 6/* 0 0 19 43 15 12 0 0 0 9 16 4 4 3 18 85 12 2 1 1 29 17 12 0 1 1 8 39 27 123 402 996 4108 12 0 0 6 15 144 12 0 0 0 4 25 128	On File Murder Rape Robbery Assault Burglery Larceny 12 0 4 8 3 111 199 12 0 0 1 5 46 54 1 0 2 6 31 51 12 1 4 5 17 74 125 6/* 0 0 0 4 15 26 1 0 0 19 43 44 12 1 0 0 10 27 29 12 0 0 9 16 15 12 2 1 1 29 12 12 12 1 8 39 116 12 2 15 123 501 675 12 0 0 6 15 144 189 12 16 54 277	Months On File Murder Rape Rape Robery Aggravated Asso Burglary Larceny Theft Theft 12 0 0 1 5 46 54 9 12 0 0 1 5 46 54 9 12 1 0 2 6 31 51 2 12 1 4 5 21 89 151 27 12 1 4 5 17 74 125 24 6/* 0 0 0 4 15 26 3 12 0 0 0 19 43 44 13 12 2 1 1 9 17 12 4 12 2 1 1 839 116 6 12 0 1 1 80 275 126 126 12 1 1 1

	Months On File	Murder	Rape	Robbery	Aggravated Assault	Burglary	Larceny	Motor Vehicle Theft	TOTAL CRIME INDEX
GRIMES CO		4	2	1	16	129	203	22	377
Sheriff's Off.	12	2	0	0	5	83	106	13	209
Navasota	12	2	2	1	11	46	97	9	168
GUADALUPE CO		5	7	17 🖤	109	573	909	47	1667
Sheriff's Off.	12	2	0	2	9	109	87	0	209
Schertz	12	0	0	2	26	72	171	4	275
Seguin	12	3	7	13	74	392	651	43	1183
HALE CO	154	4	10	10	115	340	1067	63	1611
Sheriff's Off.	12		3		وكالمتحيد المغاصين فستعتبه أستعصر بالم	63		مري كالطبي كالمستحد وم	المحدبة تستخد كندينه
Abernathy	8/*	0	0	2	27	20	147	15	257
				······			28	4	53
Plainview	12	4	7	10	87	257	892	44	1301
HALL CO		0	0	0	I	44	32	7	84
Sheriff's Off.	12	0	0	0	0	24	14	2	40
Memphis	12	0	0	0	1	20	18	5	44
HAMILTON CO		0	0	0	5	36	57	1	99
Sheriff's Off.	12	0	0	0	2	24	51	1	78
Hamilton	12	0	0	0	3	12	6	0	21
HANSFORD CO	o	0	0	0	11	22	65	9	107
Sheriff's Off.	12	0	0	0	0	14	21	1	36
Gruver	12	0	0	0	0	5	11	3	19
Spearman	12	0	0	0	11	3	33	5	52
HADDEMAN CO		Ő	0	0	5	56	61	4	126
Sheriff's Off.	12	0	0	0	0	7	3	<u> </u>	120
Quanah	12	0	0	0	5	49	58		
								3	0 797
HARDIN CO		4	12	6	44	320	365	36	101
Sheriff's Off.	12	2	4	3	12	133	101	16	271
Kountze	12	Q	3	1	15	86	67	11	183
Slisbee	12	2	5	2	17	101	197	9	333
HARRIS CO		816	1740	11165	5120	65460	64754	37566	186621
Sheriff's Off.	12	75	212	814	1087	10288	8023	4588	25087
Baytown	12	9	33	87	441	1126	2476	441	4613
Bellaire	12	1	2	30	9	255	363	50	710
Deer Park	12	2	1	12	9	182	92	44	342
El Lago	12	0	1	0	5	16	90	6	118
Galena Park	12	0	0	10	5	105	130	40	290
Hedwig Village	12	0	0	26	9	93	287	36	451
Houston	12	701	1387	9853	2872	49128	45348	30645	139934
Humble	12	0	3	16	6	238	238	129	630
Jacinto City	12	******	0	10			264		
	12	1	and the second		6	81		58	420
Jersey Village		0	2	3	3	14	73	17	112
Katy	12	2	1	3	10	64	133	20	233
La Porte	12	2	4	10	22	239	450	100	827
Nassau Bay	12	1	2	6	5	67	246	19	346
Pasadena	12	15	73	179	503	2546	3724	1019	8059
Seabrook	12	2	5	5	2	98	205	13	330
South Houston	12	3	5	33	54	285	348	186	914
Southside Place	12	0	0	13	3	16	89	14	135
Spring Valley	12	0	1	4	6	79	60	11	161
Taylor Lake Village	12	0	2	1	5	24	66	3	101
Tomball	12	1	0	3	7	75	161	30	277
Univ. of Houston	12	0	1	8	3	46	476	28	562
Univ. of Houston Clearlake	12	0	1	0	0	1	26	0	28
Univ. of Houston (Downtown)	· · · · · · · · · · · · · · · · · · ·	0		0	0	3	61		64
					the second s			<u> </u>	
UT Houston	12	0	0	2	0	0	622	5	629
VIIIage	12	0	1	9	10	140	163	16	339
Webster	12	0	<u> </u>	10	26	85	280	27	430
West Univ, Place	12	1	1	18	12	166	260	21	479

است می از می می می می می می می می از است از می است. این از است از می می می می می می از است از می است از می می از است از است از است از است می می می می می می می می این از است از است این از است این می است از است از است از است این می از است این می
in the second seco

	Months On File	Murder	Rape	Robbery	Aggravated Assault	Burgiary	Larceny	Motor Vehicle Theft	TOTAL CRIME INDEX
HARRISON CO		9	6	30 ₆ 9	63	593	1160	111	1972
Sheriff's Off.	12	1	5	12	25	276	302	40	661
Marshall	12	8	1	18	38	317	858	.71	1311
HARTLEY CO		0	0	0	0	4	6	4	14
Sheriff's Off.	12	0	0	0	0	4	6	4	14
HASKELL CO		0	1	1	1	34	39	1	77
Sheriff's Off.	12	0	. 1	1	1	34	39	1	77
Haskell	*				· · · ·				
HAYS CO		5	11	55	67	648	1498	116	2400
Sheriff's Off.	12	1	1	4	10	173	144	12	345
San Marcos	12	4	10	48	50	430	1120	102	1764
Southwest Tex. Univ.	12	0	0	3	7	45	234	2	291
HEMPHILL CO		0	2	1	5	21	140	, 12	181
Sheriff's Off.	12	0	2	1	5	21	140	12	181
Canadian	*							· · · · · ·	
HENDERSON CO		3	6	4	41	453	670	49	1226
Sheriff's Off.	12	1	0	1	1	201	158	43	369
	12	1	4	2	26	201	443	31	713
Athens	12	0	<u>4</u> 1	2	20	206	<u>443</u> 23		55
Gun Barrel City		a na							
Malakoff	12	0	0	0	12	13	38	6	69
Seven Points	12	1	1	0	2	4	8	4	20
HIDALGO CO		30	42	111	649	4886	7987	916	14621
Sheriff's Off.	12	18	23	13	126	962	587	72	1801
Alamo	12	1	1	0	8	87	92	8	197
Donna	12	0	0	2	6	163	93	20	284
Edcouch	12	0	0	0	8	40	29	1	78
Edinburg	12	2	3	9	96	342	808	78	1338
Elsa	12	0	0	1	0	48	44	4	97
Hidalgo	12	0	C	0	0	38	· 178	6	222
La Joya	12	0	0	0	0	3	1	0	4
La Villa	12	0	0	0	2	9	1	0	12
McAllen	12	5	12	63	156	1583	3213	409	5441
Mercedes	12	0	0	0	50	239	260	24	573
Mission	12	3	0	10	115	-481	793	71	1473
Pan American Univ.	12	0	0	0	9	36	109	. 11	165
Pharr	12	1	1	6	12	311	797	108	1236
San Juan	12	0	0	0	18	140	144	11	313
Weslaco	12	0	2	7	43	404	838	93	1387
HILL CO		3	1	3	48	247	268	28	598
Sheriff's Off.	12	3	0	1	12	148	79	11	254
Covington	*								
Hillsboro	12	0	1	2	36	99	189	17	344
HOCKLEY CO	41	0	5	6	128	266	390	63	
Sheriff's Off.	12	0	1	1	3	48	79	20	858 152
Levelland	12	0		5	125		311	43	706
	12		4			218			
HOOD CO		2	3	8	16	142	258	30	459
Sheriff's Off.	12	1	2	5		119	163	15	316
Granbury	12	1	1	3	5	23	95	15	143
HOPKINS CO		4	2	3	26	205	515	36	791
Sheriff's Off.	12	2	1	2	9	62	105	8	189
Sulphur Springs	12	2	1	1	17	143	410	28	602
HOUSTON CO		7	3	6	28	179	174	12	409
Sheriff's Off.	12	3	2	1	2	77	39	7	131
Crockett	12	4	1	5	26	102	135	5	278
HOWARD CO		8	15	25	359	430	1033	129	1999
Sheriff's Off.	12	1	2	1	6	21	52	8	91
Big Spring	12	7	13	24	353	409	981	121	1908

	. L. <u>.</u>
	HUDSPETH CO
	Sheriff's Off.
	HUNT CO
	Sheriff's Off.
	Celeste
	Commerce
	East Tex. St. Univ.
	Greenville
	HUTCHINSON CO
	Sheriff's Off.
	Borger
	Stinnett
	IRION CO
ALL DESCRIPTION	Sherlff's Off.
	JACK CO
	Sheriff's Off.
	Jacksboro
4	JACKSON CO
	Sheriff's Off.
	Edna
and a state	JASPER CO
	Sheriff's Off.
	Jasper
	Kirbyville
	JEFF DAVIS CO
Contraction of the	Sheriff's Off.
	JEFFERSON CO
	Sheriff's Off.
	Beaumont
	Groves
	Lakeview
	Lamar Univ.
Trans and the second	Nederland
	Port Arthur
to an and the second	Port Neches
	JIM HOGG CO
	Sheriff's Off.
	JIM WELLS CO
đ	Sheriff's Off.
	and the second
	Alice
Cliffer Theory	Premont
	JOHNSON CO
	Sheriff's Off.
	Alvarado
	Burleson
	Cleburne
	Joshua
	1100110
	JONES CO
	Sheriff's Off.
	Anson
	Hamlin
	Stamford
	KARNES CO
	Sheriff's Off.
	Karnes City
	Kenedy
	•
and select the	

المتشادية

and the second

							Motor	TOTAL
Months On File	Murder	Rаре	Robbery	Aggravated Assault	Burglary	Larceny	Vehicle Theft	
011110	0	<u> </u>		2	Buigiary 3		3	INDEX 8
12	0	0	0	2	3	0	3	8
16	4	14	38	406	901	1706	101	3170
12	2	0	6	408	214	1708	31	
12	2	0	0	0	7	6	1	431
	1							14
12		2	0	20	84	182	11	300
0		40		004	500	1010		0.405
12	1	12	32	384	596	1342	58	2425
10	0	5	4	41	192	485	44	773
12			1	12	53	118	22	207
12	2	4	3	29	130	357	19	544
12		0	0	0	9	10	3	22
	4	0	0	0	0	1	0	5
12	4	0	0	0	0	1	0	5
	1	0	0	11	42	59	5	118
12	1	0	0	2	23	13	3	42
12	0	0	0	9.	19	46	2	76
	3	2	2	. 8	82	76	7	180
12	2	2	1	2	42	34	2	85
12	1	0	1.	6	40	42	5	95
	4	6	4	45	244	383	43	729
12	3	4	1	25	148	136	23	340
12	1	0	3	12	80	200	16	312
12	0	2	0	8	16	47	4	77
	0	0	0	0 0	0	3	0	3
12	0	0	0	0	0	3	0	3
	38	163	590	1685	6648	10141	1117	20382
12	3	6	20	40	290	435	61	855
12	19	138	407	1369	4399	6169	741	13242
12	0	0	5	4	203	224	26	462
*								
12	0	0	. 0	9	30	471	7	517
12	1	. 0	12	28	226	412	43	722
12	15	18	144	218	1397	2162	216	4170
12	0	1	2	17	103	268	23	414
	0	0	0	22	13	12	0	47
12	0	0	0	22	13	12	0	47
	2	4	21	104	531	1058	147	1867
12	0	2	3	32	148	117	23	325
12	2	2	17	69	378	932	122	1522
12	0	0	1	3	5	9	2	20
	5	. 13	28	82	614	1505	167	2414
12	1	8	9	36	316	293	59	722
12	1	1	. 1.	12	33	49	12	109
12	0	1	9	13	142	495	29	689
12	3	3	9	19	96	604	56	790
12	0	0	0	2	1	23	4	30
12	0	0	0	0	26	41	7	74
	5	3	4	5	84	121	18	240
12	3	0	1	4	29	49	3	89
12	1	2	2	1	20	37	9	72
12	1	1	0	0	14	9	0	25
12	0	0	1	0	21	26	6	54
	1	0	1	3	21	29	6	61
12	1	0	1	3	21	29	6	61
*								
*								

	Months On File	Murder	Rape	Robbery	Aggravated Assault	Burglary	Larceny	Motor Vehicle Theft	TOTAL CRIME INDEX
KAUFMAN CO		2	9	33	47	316	602	60	1069
Sheriff's Off.	12	1	1	6	3	113	48	9	181
Kaufman	12	0	0	2	7	45	114	8	176
Kemp	12	0	0	0	1	3	5	1	10
Terrell	12	1	8	25	36	155	435	42	702
KENDALL CO		0	0		10	64	68	12	158
Sheriff's Off.	12	0	0	3	5	39	22	7	76
Boerne	12	0	0	1	5	25	46	5	82
KENEDY CO		0	0	0 0	0	5	40	-0	
Sheriff's Off.	12	0	0	0	0	5	2	0	7
KENT CO		0	0	0			2	3	
Sheriff's Off.	12	0	0	0	0	1	3	3	7
KERR CO		1	3	7	29	315	496		
Sheriff's Off.	12	0	0	0	29 1	110		26	877
Kerrville	12		3	7			117	2	230
KIMBLE CO	12	1			28	205	379	24	647
Sheriff's Off.	12			0	5.	13	13	3	35
KING CO	12	0	1	0	5	13	13	3	35
Sheriff's Off.		0	0	0		4	# 1	0	5 5
	12	0	0	0	0	4	1	0	
KINNEY CO		0	0	0	0	0	0	0	0
Sheriff's Off.	12	0	0	0	0	0	0	0	0
KLEBERG CO		c 2	17	20	85	761	1285	79	2249
Sherlff's Off.	12	0	1	0	14	73	65	° 9	162
Kingsville	12	2	16	20	69	679	1100	70	1956
Texas A&I Univ.	12	0	0	0	2	9	120	0	131
KNOX CO		1	0.	2	6	38	48	1	96
Sheriff's Off.	12	1	0	1	2	21	31	1	57
Knox City					-				4.1
Munday	12	0	0	1	4	17	17	0	39
LAMAR CO	and a second	4	19	40	274	784	1811	133	3065
Sheriff's Off.	12	1	0	3	25	159	141	18	347
Paris	12	3	19	37	249	625	1670	115	2718
LAMB CO		3	5	3	41	205	243	17	517
Sheriff's Off.	12	1	3	2	9	43	80	8	146
Littlefield	12	2	2	1	29	159	163	9	365
Olton	12	0	0	0	3	3	0	0	6
LAMPASAS CO		0	3	4	37	119	175	16	-354
Sheriff's Off.	12	0	2	1	9	33	28	5	78
Lampasas	12	0	1	3	28	86	147	11	276
LA SALLE CO		0	0	0	7	25	16	2	50
Sheriff's Off.	12	0	0	0	7	25	16	2	50
Cotulla	*			:				Q	
AVACA CO		0	3	2	15	123	174	4	321
Sheriff's Off.	12	0	0	0	2	33	11	1	47
lallettsville	12	0	3	0	10	23	50	1	87
/oakum	12	0	0	2	3	67	113	2	187
EE CO		0	3	6	19	137	177	30	
Sheriff's Off.	12	0	3	5	14	92	116	19	372
Aiddings	12	0	0	1	3	40	57		249
.exington	12	0	0	0	2	<u>40</u> 5	<u>57</u> 4	10	111
EON CO		3	0	1		72		1	12
Sheriff's Off.	12	3	0	1	<u>1</u>		34	3	114
IBERTY CO	14		-			72	34	3	114
iheriff's Off.	40	8	14	19	134 0	453	733	152	1513
leveland	12	5	10	7	55	208	152	48	485
and the second se	12	1	1	3	7	101	184	37	334
ayton	12	1	0	4	7	43	90	26	171
iberty	12	1	3	5	65	101	307	41	523


· · · · · · · · · · · · · · · · · · ·	Months On File	Murde
LIMESTONE CO		3
Sheriff's Off.	12	2
Groesbeck	12	.0
Mexia	12	1
LIPSCOMB CO		0
Sheriff's Off.	12	0
LIVE OAK CO		1
Sheriff's Off.	12	1
LLANO CO		1
Sheriff's Off.	12	1
Llano	*	-
LOVING CO		0
Sheriff's Off.	12	0
LUBBOCK CO		36
Sheriff's Off.	12	0
Idalou	12	0
Lubbock	12	34
Shallowater	12	0
Slaton	12	2
Texas Tech Hea Sci Center	12	0
Texas Tech Univ.	12	0
Wolfforth	12	0
	12	
LYNN CO		1
Sheriff's Off.	12	1
Tahoka		
MCCULLOCH CO		0
Sheriff's Off.	12	0
Brady	12	0
MCLENNAN CO		18
Sherlff's Off.	12	3
Baylor Univ.	12	0
Belimead	12	0
Beverly Hills	12	1
Hewitt	12	1
Lacy-Lakeview	12	0
McGregor	12	0
Mart	12	0
Northcrest	12	0
Robinson	12	0
Tex. St. Tech. Inst.	12	0
Waco	12	13
West	12	,0
	12	0
Woodway	12	
		0
Sheriff's Off.	12	0
MADISON CO		3
Sheriff's Off.	12	3
Madisonville	12	0
MARION CO		1
Sheriff's Off.	12	0
Jefferson	12	· 1
MARTIN CO		0
Sheriff's Off.	12	0
MASON CO		0
Sheriff's Off.	12	0
MATAGORDA CO		8
Sheriff's Off.	12	4
		•

and a second
1997 - 1995 (1997) 19

44

der	Rape	Robbery	Aggravated Assault	Burglary	Larceny	Motor Vehicle Theft	TOTAL CRIME INDEX
3	4	9	45	208	229	33	531
2	2		4	66	82	10	167
0	0	<u>1</u>	6	52	50	6	115
1	2	7	35	90	97	17	249
0	1	0	1	12	27	3	44
0	1	0	1	12	27	3	44
1 0	1	8	4	72	133	13	232
<u>1</u>	1	8	4	72	133	13	232
<u>'</u> 1	2	0 0			50		
			3	29		4	89
1	2	0	3	29	50	4	89
0	0	0	0	2	5	0	
0	0	0	0	2	5	0	7
6	161	323	1193	5131	9487	869	17200
0	14	77	37	264	362	52	736
0	1	0	3	9	20	2	35
4	143	314	1107	4649	8378	793	15418
0	0	0	0	3	3	0	6
2	0	2	34	117	197	11	363
0	0	0	0	1	21	1	23
0	3	0	10	82	492	10	597
0	0	0	2	6	14	0	22
1	0	1	8	56	34	10	110
1	0	1	8	56	34	10	110
		······	·····				
0	1	1	19	83	116	12	232
0	1	0	7	21	30	1	60
0	0	1	12	62	86	11	172
8	65	238	575	2987	7078	377	11338
3	6	12	51	196	235	32	535
0	1						
		1	3	8	265	1	279
0	1	7	19	188	290	7	512
1	0	2	2	19	42	10	76
1	1	1	5	28	76	4	116
0	0	0	0	20	137	5	162
0	0	0	8	26	68	7	109
0	1	0	. 8	46	48	2	105
0	0	3	2	15	65	0	85
0	0	0	5	17	85	4	111
0	0	0	3	101	226	6	336
3	55	212	464	2252	5410	295	8701
0	0	0	3	9	23	1	36
0	0	0	2	62	108	3	175
0	0	0	0	3	6	0	9
0	0	0	0	3	6	0	9
3	1	4	26	105	137	33	309
3	1	2	4	53	26	15	104
0	0	2	22	52	111	18	205
1	0	3	31	97	57	22	211
0	0	3	23	66	41	19	152
<u>u</u> 1	0	0					
		•	8	31	16	3	59
0	<u> </u>	© 0	· <u>·</u> 3	21	53	7	85
0	1	0	3	21	53	7	85
0	0	0		12	3	4	20
0	0	0	1	12	3	4	20
8	12	18	141	518	909	91	1697
4	8	3	15	187	186	37	440

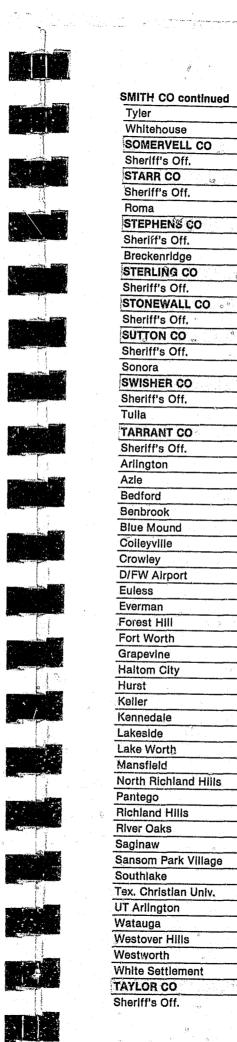
IATAGORDA CO continued	Months On File	Murder	Rape	Robbery	Aggravated Assault	Burglary	Larcony	Motor Vehicle Theft	TOTAL CRIME INDEX
Bay City	12	4	3	13	104	268	637	47	1076
Palacios	12	0	1	2	22	63	86	7	181
MAVERICK CO		1	2	4	45	334	900	72	1358
Sheriff's Off.	12	1	2	3	20	88	83	16	213
	12	0	2	1	20	246	817	56	1145
Eagle Pass	12	0	1	6	125	180	335	17	664
MEDINA CO		- internet and the second s	م حک میشم م				45	9	145
Sheriff's Off.	12	0	0	3	13	75			
Devine	12	0	1	1	11	22	77	1	113
Hondo	12	0	0	2	101	83	213	7	408
MENARD CO		0	1	.0	2	3	1	0	7
Sheriff's Off.	12	0	1	0	2	3	1	00	
MIDLAND CO		o • 13	25	62	336	1177	1790	445	3848
Sheriff's Off.	12	2	4	9	47	258	431	96	847
Midland	12	11	21	53	289	919	1359	349	3001
MILAM CO		0	2	9	22	166	262	22	483
Sheriff's Off.	12	0	0	3	5	51	64	5	128
Cameron	12	0	2	2	13	48	110	6	181
Rockdale	12	0	0	4	4	67	88	11	174
MILLS CO		1	1	0	2	24	15	2	45
Sheriff's Off.	12	1	1	0	2	24	15	2	45
MITCHELL CO		1	0	3	16	68	140	14	242
Sheriff's Off.	12	1	0	1	3	30	35	6	
	12				13		105		166
Colorado City	12	0	0	2		38		8	
MONTAGUE CO	· <u> </u>	1	1	3	52	190	197	44	488
Sheriff's Off.	12	1	0	1	0	46	69	11	128
Bowie	12	0	1	2	49	128	122	26	328
Nocona	12	0	0	0	3	16	6	7	32
Saint Jo	*							:	
MONTGOMERY CO	e e e e e e e e e e e e e e e e e e e	22	40	41	184	1445	1954	485	4171
Sheriff's Off.	12	16	34	36	143	1190	1341	364	3124
Conroe	12	6	6	5	40	254	612	120	1043
Patton Village	8	0	0	0	1	1	1	1	4
MOORE CO	······	0	2	2	3	51	228	19	305
Sheriff's Off.	12	0	1	1	1	12	27	14	56
Dumas	12	0	<u>,</u>	1	2	39	201	5	249
MORRIS CO		1	3	3	35	133	252	23	450
Sheriff's Off.				·····					
	12	1	2	2	17	69	105	13	209
Daingerfield	12	0		0	11	30	85	7	134
Lone Star	12	0	0	1	7	29	62	2	101
Naples	12	0	0	0	0	5	0	1	
MOTLEY CO		0	0	0	1	4	1	1	7
Sheriff's Off.	12	0	0	0	1	4	1	1	7
NACOGDOCHES CO		8	13	10	85	458	1039	69	1682
Sheriff's Off.	12	1	2	0	2 , *	108	106	11	230
Nacogdoches	12	7	11	9	82	325	714	53	1201
Stephen F. Austin	12	0	0	. 1	.1	25	219	5	251
NAVARRO CO		7	6	23	118	574	1183	73	1984
Sheriff's Off.	12	3	3		49	144	223	15	438
Corsicana	12	4	3	22	69	430	960	58	1540
NEWTON CO		3	3	2	9	96	35	16	164
	10								
Sheriff's Off.	12	3	3	2	9	96	35	16	164
NOLANCO		<u> </u>	6	10	87	353	402	42	90
							76		148
Sheriff's Off.	12	1	3	4	4	39	75	22	1-4
Sheriff's Off. Roscoe	*						· · · · · · · · · · · · · · · · · · ·	······································	
NOLAN CO Sheriff's Off. Roscoe Sweetwater NUECES CO		1 1 67	3 3 167	4 525	83	39	327	22	754



NUECES CO continued	Months On File	Murder	Rape	Robbery	Aggravated Assault	Burglary	Loroopy	Motor Vehicie Theft	TOTAL CRIME INDEX
Bishop	12	0	1	1	<u>Assaun</u> 2	52	Larceny 29	4	89
Corpus Christi	12	57	145	490	894	6982	11102	1545	
Robstown	12		6		30		326		21215
Port Aransas	12	4				351		32	760
OCHILTREE CO	12	0	1	1	6	44	172	13	237
مصفيه فسنجت فتعتم فتعتب والمستحد والمستحد والمحافظ والمحاف	10	0	4	1	25	69	199	13	311
Sherlff's Off.	12	0	2	1	5	12	46	6	72
Perryton	12	0	2	0	20	57	153	7	239
OLDHAM CO		1	1	2	0	14	10	7	<u> </u>
Sheriff's Off.	12	1	1	2	0	14	10	7	35
ORANGE CO		9	34	123	265	1155	2187	283	4056
Sheriff's Off.	12	3		15	26	421	282	70	825
Bridge City	12	2	2	2	3	74	187	19	289
Orange	12	2	22	90	159	437	1149	99	1958
Vidor	12	2	1	15	69	163	375	70	695
West Orange	12	0	1	1	8	60	194	25	289
PALO PINTO CO		<u> </u>	8	13	32	285	656	42	1040
Sheriff's Off.	12	<u>1</u>		3		85	126	8	232
Mineral Wells	12	3	7	10	24	200	530	34	808
PANOLA CO		1	0	3	<u> 41</u>	136	241	20	442
Sheriff's Off.	12	1	0	2	18	99	142	15	277
Carthage	12	0	0	1	23	37	99	5	165
PARKER CO		1	5	28	101	494	687	134	1448
Sheriff's Off.	12	1	1	10	79	308	234	79	712
Weatherford	12	0	4	16	22	186	453	55	736
PARMER CO		0	0	5	11	64	159	20	259
Sheriff's Off.	12	0	0	4	3	41	90	11	149
Friona	12	0	0	1	8	23	69	9	110
PECOS CO	9	0	2	10	58	120	278	47	515
Sheriff's Off.	12	0	1	2	9	38	59	12	121
Fort Stockton	12	0	1	8	49	82	219	35	394
POLK CO		2	0	6	22	247	232	38	547
Sheriff's Off.	12	0	0	1	1	148	125	8	283
Corrigan	12	1	0	3	14	26	63	6	113
Livingston	12	1	0	2	4	61	23	22	113
Onalaska	12	0	0	0	3	12	21	2	38
POTTER CO		15	67 -	174	561	2975	5709	483	9984
Sheriff's Off.	12	0	5	7	12	72	122	15	233
Amarillo	12	15	62	167	549	2903	5587	468	9751
PRESIDIO CO		0	0	0	0	15	14	4	33
Sheriff's Off.	12	0	0	0	0	4	9	3	16
Marfa	8/*	0	0	0	0	11	5	1	17
RAINS CO		0	2	2	5	45	77	5	136
Sheriff's Off.	12	0	2	2	5	45	77	5	136
RANDALL CO		Ó	3	6	24	98	176	15	322
Sheriff's Off.	12	0	3	3	18	69	97	7	197
Canyon	12	0	0	3	6	29	79	8	125
REAGAN CO		0	2	0	3	11	60	12	88
Sheriff's Off.	12	0	1	0	1	6	45	6	59
Big Lake	12	0	1	0	2	5	15	6	29
REAL CO		0	0	0	<u>_</u>	16	3	9	29
Sheriff's Off.	12	0	0	0	1	16	3	9	29
RED RIVER CO		2	10	3	47	126	83	7	278
Sheriff's Off.	12	0	2	2	21	74	82	4	185
Clarksville	12	2	8	2	26	52	1		93
REEVES CO	14	2	3	G 4	75	252	381	45	762
Sheriff's Off.	12		3	<u> </u>	31	107	148	45 22 o	اليصحب مستجنب
			0						313
Pecos	<u> </u>	1	0	3	44	145	233	23	449

	Months			B allin -	Aggravated	D		Motor Vehicle	CRIM
	On File	Murder	Rape	Robbery	Assault	Burglary	Larceny	Theft	INDE
		0	0	0	20	80	99	12	21
Sheriff's Off.	12	0	0	0	18	54	64	10	14
Refugio	12	0	0	0	2	26	° 20	2	6
ROBERTS CO		1	0	0	0	7	<u> </u>	0	2
Sheriff's Off.	12	1	0	0	0	7	20	0	2
ROBERTSON CO		6	6	8	68	178	328	18	61
Sheriff's Off.	12	5	1	5	24	69	88	9	20
Calvert				· · · · · · · · · · · · · · · · · · ·			9	· · ·	
Hearne	12	1 .	5	3	44	109	240	9	41
	° ð	1	-1	2	21	©132	284	22	46
Sheriff's Off.	12	0	1	0	4	46	59	4	11
Rockvall	12	1	0	2	16	73	220	17	32
Royse City	12	0	0	0	1	13	5	1	2
RUNNELS CO		0	2	5		36	41	5	9
Sheriff's Off.	12	0	2	4	4	18 ₀	21	2	5
Ballinger	12	0	0	1	0	11	17	2	3
Winters	12	0	0	0	3 ()	7	3	. 1	1
RUSK CO		10	6	10	47	378	494	58	100
Sheriff's Off.	12	9	(9	3	13	210	133	25	39
Henderson	12	1	0	5	30	133	301	28	49
Overton	12	0	0	2	2	16	36	2	5
Fatum	12	0	0	0	2	19	24	3	4
SABINE CO		1	1	1	0	22	53	5	8
Sheriff's Off.	12	1	1	1	0	22	53	5	8
SAN AUGUSTINE	12	1.	, 0	0	17	3	6		2
Sheriff's Off.	12	1	0	0	16	<u> </u>			
and the second se	6						3	1	2
San Augustine	0	0	0	0	1	3	3	0	
SAN JACINTO CO	0		0	• ্ব	0	118	63	15	19
Sheriff's Off.	12	1	0	1	0	118	63	15	19
SAN PATRICIO CO		5	.12	17	156	763	1175	123	225
Sheriff's Off.	12	0	6	1	35	181	225	29	47
Aransas Pass	12	0	3	5	18	176	260	37	49
Gregory	12	0	0.	2	13	14	27	3	5
ngleside	12	0	1	1	26	62	159	11	26
Vathis	12	1	1	o 1 : 1	45	110	170	9	33
Portland	12	ື 2	1	4	10	165	235	16	43
Sinton	12	2	0	1	6	42	37	15	15
Taft	12	0	0	2	3	13	12	3	3
SAN SABA CO	Ç.	0	0	0	in 1	.48	°48	3	10
Sheriff's Off.	12	0	0	0	0	29	14	0	4
San Saba	12 1	0	0	0	1	19	34	3	5
SCHLEICHER CO		0	0	0	11	19	31	8	6
Sheriff's Off.	12	0	0	0	11	° 19	31	8	6
SCURRY CO	0	2	3	2	37	120	344	22	53
Sheriff's Off.	12	1	0	1	9	40	106	7	16
Snyder	12	1	3	1	28	80	238	15	36
SHAGKLEFORD CO		0	0	0	4	9	238	8	4
Sherlif's Off.	12	0	0	0	4	9	23	8	° 🔿 4
	*	<u> </u>	U	V		9	23	8	् 4
Albany		• 1 c							
SHELBY CO	?		6	8	/ 55	114	218	¢22	42
Sheriff's Off.	12	1	2	3	6	70	81	10	17
Center	12	<u> </u>	4	3	49	44	137	12	24
SHERMAN GO		0	0	0	termine the second s	<u> </u>	° 0 (e.
Sheriff's Off.	12	0	0	0 <i>0</i>	0	9	0	0	
SMITH CO	Ŕ.	20	49	180	252	2255	· 4666	° 421	784
Sheriff's Off.	12			and the second se		the second s			

۶.,

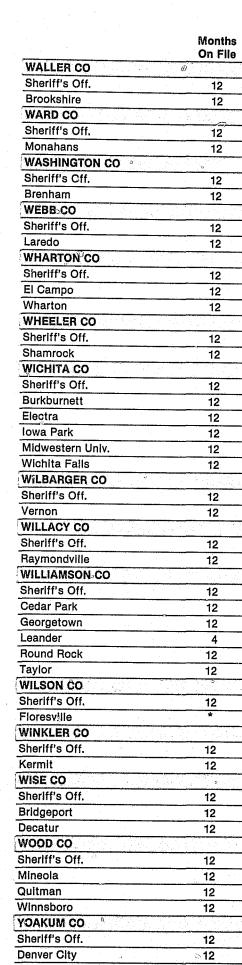


2.

Months On File	Murder	Rape	Robbery	Aggravated Assault	Burglary	Larceny	Motor Vehicle Theft	TOTAL CRIME INDEX
12	16 -	36	155	157	1699	3964	351	6378
12	0	0	0	0	21	30	3	54
6	0	0	0	1	10	19	2	· 32
12	0	0	0	1	10	19	2	32
	2	0	<u> </u>	21	117	139	28	309
12	2	0	2	13	90	117	22	246
12	0	0	0	8	27	22	6	63
	1	1	. 1	11	41	177	22	254
12	1 1/2	0	0	4	20	59	8	92
<u>, 12</u>	0	1	1	7	21	118	14	162
	£, 0	. O	0	" 1 °	6	5	1	13
12	0	_ 0	0	1	6	5	1	13
<u> </u>	1	2	0	0	9	4	3	19
12	1	2	0	0	9	4	3	19
. <i>l</i>	1	1	2	8	38	66	9	125
12	0	1	0	7	10	19	4	41
12	1	0	2	1	28	47	5	84
NA NA	3	1	0	14	97	117	13	245
12	1	0	0	2	37	33	7	80
12	2	1	0	12	60	84	6	165
9	137	609	2811	2917 .	21248	42615	5812	76149
12	3	5	30	70	506	654	110	1378
12	12	102	212	373	2508	7415	919	
12	0	1	1	6	61	87	10	11541
12	0.	1	17	47	219	780		166
12	1	1	7	31	164	339	37	1101
12	0	0	0	0	104	15	14	557
12	0	1	1	6	75	122	0	25
12	0	1	0	15	55	140	14	219
12	1	1	4	1	23	-i	9	220
12		9	34	59	437	710	73	813
12	0	0	8	2	53	1156	118	1814
12 🦄		3	32	21	220	120 191	8	191
12	113	435	2312	2086	14276		45	512
12	2	3	8	7		24123	3808	47153
12	1	6	44	18	199	407	55	681
12	1	11	40	39	506	1154	123	1852
12	0	0	0	3	444	1856	163	2554
12	0	0	2	7	47	74	5	129
12	0	0	0	0	50	60	3	122
12	0	1	3		2	. 0 .	2	
12	0	2	2	12	68	179	15	278
12	1	.9	2	9	127	254	22	416
12	0	4		33	481	1036	93	1674
12	0	3		3	41	77	12	146
12	0	3		15	75	202	25	324
12	0	2	4	2	70	46	18	143
12	0	1	2	11	54	137	14	220
12	0	2	2	7	111	105	21	247
12	0		0	0	45	40	7	94
12	0	0	1	14	49	163	0	227
		0	0	<u> </u>	42	228	5	281
12 12	0	1	2	10	87	216	10	326
12	0	0		0	6	8	3	18
12		0	0	1	⁰ 11	20	4	36
14	1	1	8	3	126	501	47	687
12	14 D	<u>55</u>	124	232	1377	3677	338	6017
<u>، د</u>	U	5	4	21	75	101	19	225

AYLOR CO continued	Months On File	Murder	Rape	Robbery	Aggravated Assault	Burglary	Larceny	Motor Vehicle Theft	TOTAL CRIME INDEX
Abilene	12	14	50	119	198	1269	3722	315	5687
Merkel	12	0	0	0	9	26	43	3	. 81
Туе	12	μ. Ο ΄	0	1	4	7	11	1	24
TERRELL CO	• •••	1	0	0	2	6	2		
Sheriff's Off.	12	1	0	0	2	6	2	1	12
TERRY CO			5	7	56	232	469	29	799
Sheriff's Off.	12	0	1	2	4	37	53	3	100
Brownfield	12	1	4	5	52	195	416	26	699
THROCKMORTON CO		0 🦿	0	0	0	16	8	0	24
Sheriff's Off.	12	0	0	0″	0	16	8	0	24
TITUS CO	<u> </u>	4	2	9	28	194	232	40	509
Sheriff's Off.	12	1	2	1	21	68	66	15	174
Mount Pleasant	12	3	0	8	7	126	166	25	335
TOM GREEN CO		9	29	,40	134	1269	3478	" 275	5234
Sheriff's Off.	12	2	0	1	1	103	179	7	293
San Angelo	12	7	29	39	132	1164	3224	268	4863
San Angelo Univ.	12	0	0	0	1	2	75	200	78
TRAVIS CO		43	298	714	861	9103	22362	1784	3516
	<u></u>	anana ina minina anandri na ma	والمتحجب والمتحجب						<u> </u>
Sheriff's Off.	12	4	32	43	267	1109	1339	144	2938
Austin	12	39	263	669	574	7875	19838	1609	30867
DPS	12	0	0	0	0	0	0	0	. (
Lakeway VIIIage	12	0	Ű	0	2	15	50	7	° 74
Rollingwood	12	0	0	0	· 1	8	0	0	Ę
UT Austin	12	0	3	2	16	67	1116	23	1227
West Lake Hills	12	0	0	0	1	29	19	1	50
FRINITY CO		3	3	2	15	. 48	30	5	106
Sheriff's Off.	12	3	3	2	15	48	30	5	100
TYLER CO		0	0		3	113		<u>9</u>	233
Sheriff's Off.	12	- 7				بمستحد كمكم فيصفع ككم			
		0	0	0	3	88	69	9	169
Woodville	12	0	0	1	0	25	38	0	64
UPSHUR CO		2	7	16	98	235	351	40	749
Sheriff's Off.	12	1	3	8	56	178	187	25	458
Big Sandy	12	0	1	0	7	18	57	2	85
Gilmer	12	1	3	8	35	38	'107	13	205
Ore City	12	. 0	0	0	0	. 1	0	0	
UPTON CO		0	1	0	16	39	47	9	112
Sheriff's Off.	12	0	1	0	16	39	47	9	112
McCamey	*		· · ·						
UVALDE CO		4	2	9	33	157	321	35	561
Sheriff's Off.	12	0		and the second secon	e na stand standard province				وسيفسي كتب فسيقد
and the second			0	1	0	54	43	11	109
Jvalde	12	4	2	8	33	103	278	24	452
AL VERDE CO	<u>.</u>	1	3	14	172	466	833	89	1588
Sheriff's Off.	12	0	. 0	0	14	63	62	8	147
Del Rio	12	1	3	14	158	403	771	91	1441
/AN ZANDT CO		1	3,	4 0	31	255	347	044	685
Sheriff's Off.	12	1	2	3	21	185	235	28	475
Canton	12	0	0	0	1	14	38	7	60
arand Saline	12	0	1	0	6	15	30	5	57
/an	12	0	0	0	1	10	20	1	32
Wills Point	12	0	0	1	2	31	<u> </u>	3	
the second s	12						1.04		61
/ICTORIA CO		5	28	40	195	1209		167	4063
Sheriff's Off.	12	0	0	1	26	135	319	41	522
lictoria	12	5	28	39	169	1074	2100	126	。 3541
WALKER CO	G	13	13	18	124	580	695	82	1525
Sheriff's Off.	12	11	4	2	31	139	160	.19	366
Huntsville	12	2	9	16	93	441	535	63	1159

.



Murder	Rape	Robbery	Aggravated Assault	Burglary	Larceny	Motor Vehicle Theft	TOTAL CRIME INDEX
4	15	9	28 ⁹	296	Ø 156	68	576
4	13	8	20	222	84	46	397
0	2	1	8	74	72	22	179
1	9	5	43	126	294	48	526
0	5	1	6	49	106	26	193
1	4	4	37	.77	188	22	333
2	2	8	12	140	255	27	446
1	0	2	4	72	35	8	122
1	2	6		68	220	19	324
16	18	71	269	1947	3774	473	6568
1	2	3	46	165	177	52	446
15	16	68	223	1782	3597	421	
3	3	23	<u> </u>	430	902		6122
3	1	9	38			64	1510
0	1			189	214	29	483
0	·····		22	128	277	19	451
	1	10	25	113	411	16	576
0	0	2	2	22	87	12	125
0	0	1	2	8	44	2	57
0	0	1	0	14	43	10	68
17	68	238	390	2264	4563	463	8003
1	5	7	18	66	95	12	204
1	0	4	14	78	196	12	305
0	0	1	0	31	27	2	61
0	1	1	0	20	41	2	65
0	0	0	1	4	40	1	46
15	62	225	357	2065	4164	434	7322
0	4	13	16	95	297	13	. 439
1	1	0	0	36	41	3	82
0	3	13	16	59	256	10	357
2	2	1. 1. 1. 1. 1	10	343	293	15	666
1	2	0	5	125	35	0	168
1 🤄	0	1	5	218	258	15	498
1	14	16	85	470	1165	62	1813
1	10	5	24	103	175	17	335
0	0	2	13	22	47	2	86
0	0	3	9	77	146		
0	1	0	2	3		10	245
0	3	3	28		3		9
0	0	3	<u>28</u>	131	333	18	516
 1	 1	5		134	461	15	622
1	1			165	124	8	314
	1	5	10	165	124	8	314
1 	5	2	10 .	58	144	16	236
1	3	1	3	5	28	2	43
0	2	4	7	53	116	14	193
<u> 0 </u>		7	27	263	302	60	663
0	0	4	8	189	188	35	424
0	4	3	19	53	88	15	182
0	0	0	0	21	26	10	57
3	9	0	91 5	124	157	22	326
2	7	0	4	90	111	12	226
0	1	0	3	10	0	5	19
0	0	0	0	5	27	1	33
1	1	0	4	19	19	4	48
0	े ।	0	8	44	137	7	197
0	1	0	7	28	78	6	120
		-	•	~~	10	U U	:20

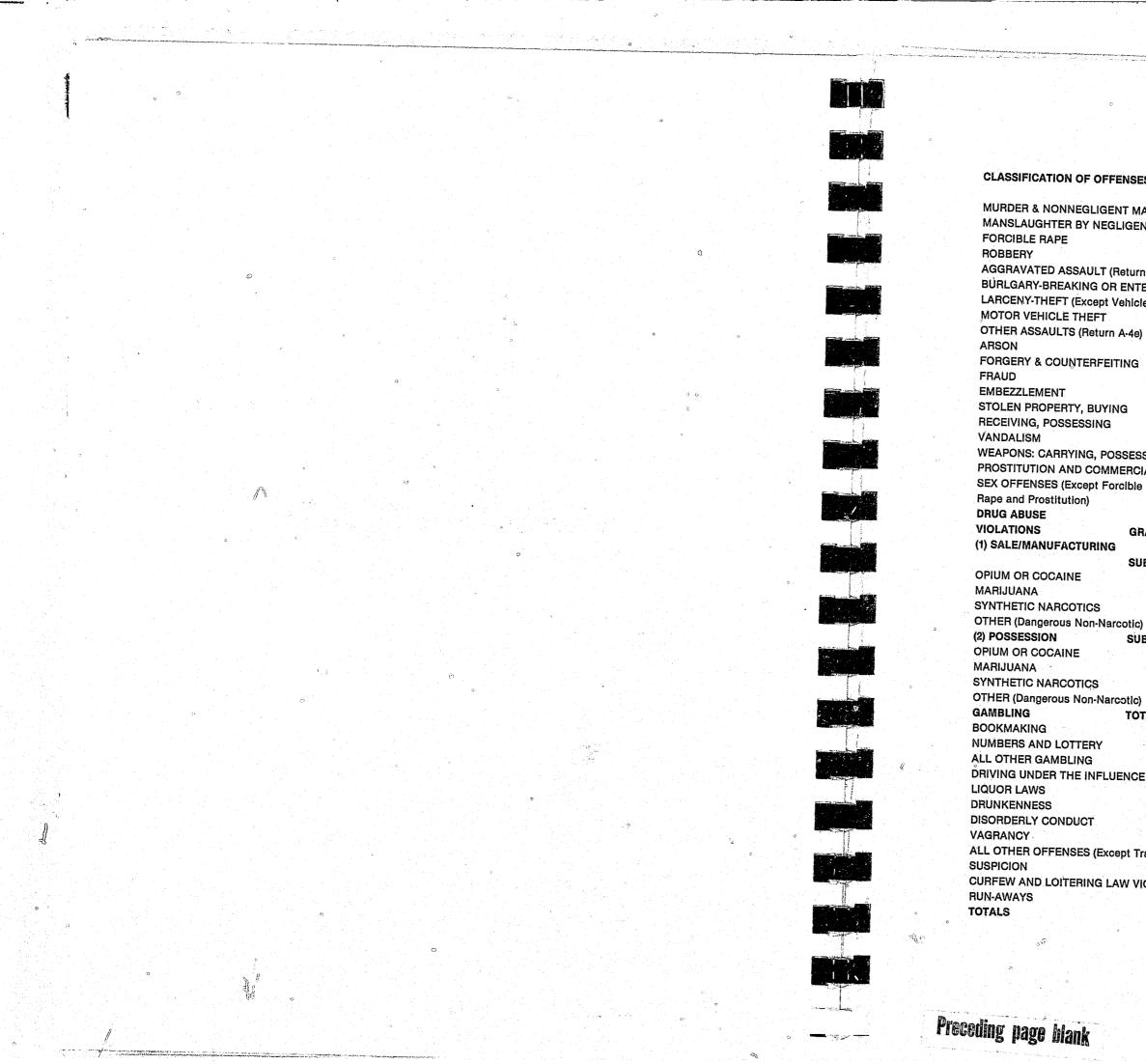
õ		Months On File	-	lurder	Rape	Robbery	Aggravated Assault	i Burglary	Larceny	Motor Vehicle Theft	TOTAL CRIME INDEX
YOUNG CO	e			2 •	ິ - 2ີ	1	7	92	144	22	270
Sheriff's Off.		12		1	. 1	0	2	14	23	1	42
Graham		12		1	0	1	2	38	77	13	132
Olney		12		0	1	0	3	40	44	8	96
ZAPATA CO	a b	¢	¢	°1	• 1	1	18	21	49	0	91
Sheriff's Off.		12		1	· 1	1	18	.21	49	0	91
ZAVALA CO			ti,	2	° 0	0	21	° 59	v [∂] 84	2	168
Sheriff's Off.		12		1	0	0	14	21	31	1	68
Crystal City		12		1	0	. 0	7	- 38	53	1	100

 \bigcirc

* INDICATES AGENCY REPORTS ARE COVERED BY SHERIFF'S OFFICE.







JUVENILE MALE ARRESTS

ES	Under 10		13-14	1 15	5 16	UNDER 17 TOTAL
ANSALUGHTER	1	2	14	26	42	85
INCE	0		1			9
	5	7	40		•	193
	5	65	183	-		739
rn A-4a-4d)	20	103	228			1,012
TERING	341	1,452	2,922			9,775
cle Theft)	806		4,776		3,642	15,324
	25	105	638	•		2,259
)	47	182	394		486	1,457
	j 30	60	64	42	34	230
i .	5	6	37	72	110	230
	0	3	5	10	21	39
	0	0	2	2	4	8
	2	15	52	48	58	175
	290	746	944	630	718	3,328
SSING, ETC.	6	33	194	255	452	940
PIALIZED VICE	0	1	6	6	23	36
	7	35	103	69	93	307
RAND TOTAL	19	74	637	875	1,439	3,044
UBTOTAL	1	8	90	110	158	367
	́. О	0	1	1	.00	6
	0	1	50	63	91	205
	0	. 0	5	11	10	26
c)	1	7	34	35	53	130
JBTOTAL	18	66	547	765	1,281	2,677
	0	1	4	8	15	-,28
	14	51	468	668	1,113	2,314
	0	1	15	14	36	66
*	4	13	60	75	117	269
TAL	0	0	6	10	13	29
	0	0	0	0	0	0
	0	· · O	6	3	*4	13
	0	0	0	7	9	16
E	7	0	10	56	265	338
	5	17	242	613	1,326	2,203
	30	74	547	1,008	2,154	3,813
	42	196	606	637	903	2,384
Traffic)	1	22	74	43	42	182
namoj	283	934	2,394	2,104	2,656	8,371
/IOLATIONS	36	31	133	124	14.1	445
	10	55	231	336	385	1,017
	417	1,072	2,671	2,125	1,855	8,140
	2,695	8,233	18,196	16,232	21,239	66,595

JUVENILE FEMALE ARRESTS

		Under 10	10.12	13-14	15	16	UNDER 17 TOTAL	
	MURDER & NONNEGLIGENT MANSLAUGHTER	0	0	5	/3	4	12	
	MANSLAUGHTER BY NEGLIGENCE	× 0,	0	0	0	1	1	
	FORCIBLE RAPE	0	0	5	2	2	9	
	ROBBERY	្វ	6	23	15	28	73	
	AGGRAVATED ASSAULT (Return A-4a-4d)	5	10	68	63	56	202	
	BURGLARY-BREAKING OR ENTERING	35	155	204	155	141	690	
	LARCENY-THEFT (Except Vehicle Theft)	170	868	1,799	1,159	1,273	5,269	
	MOTOR VEHICLE THEFT	6	14	121	110	79	330	
	OTHER ASSAULTS (Return A-4e)	7	44	162	103	89	405	
	ARSON	2	1	/ 2	2	2	9	
	FORGERY & COUNTERFEITING	1	4	6 16	29	41	91	
	FRAUD	. 0	0	3	3	10	16	
	EMBEZZLEMENT	0	0	1	0	1	2	
	STOLEN PROPERTY, BUYING	Ö	0	2	3	2	7	
	RECEIVING, POSSESSING VANDALISM	26	76	112	70	62	346	
	WEAPONS: CARRYING, POSSESSING, ETC.	0	0	20	13	28	61	
	PROSTITUTION AND COMMERCIALIZED VICE	1	0	. 4	13	23	41	
	SEX OFFENSES (Except Forcible							
	Rape and Prostitution)	3	2	6	3	6	20	
	DRUG ABUSE							
	VIOLATIONS GRAND TOTAL	- 1	30	137	229	263	660	
	(1) SALE/MANUFACTURING							
	SUBTOTAL	0	4	15	25	26	70	
	OPIUM OR COCAINE	- 0	0	3	1 -	° 0	4	
	MARIJUANA	0	2	8	17	15	42	
	SYNTHETIC NARCOTICS	0	0	0	2	1	 .	
	OTHER (Dangerous Non-Narcotic)	0	2	4	5	10	21	
	(2) POSSESSION SUBTOTAL	1	26	122	204	237	590	
s. ,	OPIUM OR COCAINE	0	0	3	4	3	10	
	MARIJUANA	0	18	95	164	179	456	
	SYNTHETIC NARCOTICS	1	1	4	1	16		
	OTHER (Dangerous Non-Narcotic)	0	.7	20	35	39	101	
	GAMBLING TOTAL	0	1	3	1	35	8	
	BOOKMAKING	· · · · · 0	0	0	Ő	0	0	
	NUMBERS AND LOTTERY	0	1. 1	3	1	2	7	
	ALL OTHER GAMBLING	lo	0	0	0	1	1	
	DRIVING UNDER THE INFLUENCE	0	0	4	8	. <mark>, 14</mark> .	26	
	LIQUOR LAWS	Q	9	126	173	271	579	
	DRUNKENNESS	4	15	101	164	264	548	
	DISORDERLY CONDUCT	14	60 🍸	197	170	194	635	
	VAGRANCY	0	8	24	11	3	46	
	ALL OTHER OFFENSES (Except Traffic)	74	179	722	587	542	2,104	
	SUSPICION	5	12	29	12	19	77	
	CURFEW AND LOITERING LAW VIOLATIONS	4	13	79	110	148	354	
	RUN-AWAYS	152	848	4,140	3,447	2,560	11,147	
	TOTALS	723	2,394	8,174	6,691	6,158	24,140	

CLASSIFICATION OF OFFENSES

MURDER & NONNEGLIGENT MANSLAUGHTER MANSLAUGHTER BY NEGLIGENCE FORCIBLE RAPE ROBBERY AGGRAVATED ASSAULT (Return A-4a-4d) BURGLARY-BREAKING OR ENTERING LARCENY-THEFT (Except Vehicle Theft) MOTOR VEHICLE THEFT OTHER ASSAULTS (Return A-4e) ARSON FORGERY & COUNTERFEITING FRAUD EMBEZZLEMENT STOLEN PROPERTY, BUYING RECEIVING, POSSESSING VANDALISM WEAPONS: CARRYING, POSSESSING, ETC. PROSTITUTION AND COMMERCIALIZED VICE SEX OFFENSES (Except Forcible Rape and Prostitution) DRUG ABUSE VIOLATIONS GRAND TOTAL (1) SALE/MANUFACTURING SUBTOTAL OPIUM OR COCAINE MARIJUANA SYNTHETIC NARCOTICS OTHER (Dangerous Non-Narcotic) (2) POSSESSION SUBTOTAL OPIUM OR COCAINE MARIJUANA SYNTHETIC NARCOTICS OTHER (Dangerous Non-Narcotic) GAMBLING TOTAL BOOKMAKING NUMBERS AND LOTTERY ALL OTHER GAMBLING OFFENSES AGAINST FAMILY AND CHILDREN DRIVING UNDER THE INFLUENCE LIQUOR LAWS DRUNKENNESS DISORDERLY CONDUCT VAGRANCY ALL OTHER OFFENSES (Except Traffic) SUSPICION CURFEW AND LOITERING LAW VIOLATIONS RUN-AWAYS TOTALS



¢¢

ADULT MALE ARRESTS

7784 68 81 107 81 72 85 12 15 24 15 14 6 20 7 98 138 110 138 114 138 119 121 399 472 455 423 416 368 391 299 419 581 618 652 653 593 568 612 $2,747$ $2,620$ $2,070$ $1,692$ $1,487$ $1,272$ $1,131$ $1,000$ $3,712$ $4,365$ $3,551$ $3,255$ $2,973$ $2,640$ $2,476$ $2,234$ 688 666 556 513 436 386 350 335 544 867 851 973 976 996 923 962 41 48 28 24 31 26 29 25 162 251 278 257 227 241 220 217 76 187 265 309 279 340 291 346 1 2 6 4 6 6 4 6 64 94 76 57 55 43 62 50 523 607 501 402 373 329 303 277 693 912 885 928 894 864 869 743 45 65 90 104 99 132 91 115 8	25-29
12 15 24 15 14 6 20 7 98 138 110 138 114 138 119 121 399 472 455 423 416 368 391 299 419 581 618 652 653 593 568 612 $2,747$ $2,620$ $2,070$ $1,692$ $1,487$ $1,272$ $1,131$ $1,000$ $3,712$ $4,365$ $3,551$ $3,255$ $2,973$ $2,640$ $2,476$ $2,234$ 688 666 556 513 436 386 350 335 544 867 851 973 976 996 923 962 41 48 28 24 31 26 29 25 162 251 278 257 227 241 220 217 76 187 265 309 279 340 291 346 1 2 6 4 6 6 4 6 64 94 76 57 55 43 62 50 523 607 501 402 373 329 303 277 693 912 385 928 894 864 869 743 45 65 90 104 99 132 91 115 84 128 125 124 134 113 113 125 <th></th>	
98138110138114138119121 399 472 455 423 416 368 391 299 419 581 618 652 653 593 568 612 $2,747$ $2,620$ $2,070$ $1,692$ $1,487$ $1,272$ $1,131$ $1,000$ $3,712$ $4,365$ $3,551$ $3,255$ $2,973$ $2,640$ $2,476$ $2,234$ 688 666 556 513 436 386 350 335 544 867 851 973 976 996 923 962 41 48 28 24 31 26 29 25 162 251 278 257 227 241 220 217 76 187 265 309 279 340 291 346 1 2 6 4 6 6 4 6 64 94 76 57 55 43 62 50 523 607 501 402 373 329 303 277 693 912 885 928 894 864 869 743 45 65 90 104 99 132 91 115 84 128 125 124 134 113 113 125 $2,236$ $3,644$ $3,700$ $3,694$ $3,340$ $3,060$ $2,876$ $2,$	342
$\begin{array}{rrrrrrrrrrrrrrrrrrrrrrrrrrrrrrrrrrrr$	52
$\begin{array}{rrrrrrrrrrrrrrrrrrrrrrrrrrrrrrrrrrrr$	459
$\begin{array}{cccccccccccccccccccccccccccccccccccc$	1,119
$\begin{array}{rrrrrrrrrrrrrrrrrrrrrrrrrrrrrrrrrrrr$	2,337
688 666 556 513 436 386 350 335 544 867 851 973 976 996 923 962 41 48 28 24 31 26 29 25 162 251 278 257 227 241 220 217 76 187 265 309 279 340 291 346 1 2 6 4 6 6 4 6 64 94 76 57 55 43 62 50 523 607 501 402 373 329 303 277 693 912 885 928 894 864 869 743 45 65 90 104 99 132 91 115 84 128 125 124 134 113 113 125 $2,236$ $3,644$ $3,700$ $3,694$ $3,340$ $3,060$ $2,876$ $2,624$	3,395
544 867 851 973 976 996 923 962 41 48 28 24 31 26 29 25 162 251 278 257 227 241 220 217 76 187 265 309 279 340 291 346 1 2 6 4 6 6 4 6 64 94 76 57 55 43 62 50 523 607 501 402 373 329 303 277 693 912 885 928 894 864 869 743 45 65 90 104 99 132 91 115 84 128 125 124 134 113 113 125 2,236 3,644 3,700 3,694 3,340 3,060 2,876 2,624	8,722
$\begin{array}{c ccccccccccccccccccccccccccccccccccc$	1,204
$\begin{array}{c ccccccccccccccccccccccccccccccccccc$	3,560
76 187 265 309 279 340 291 346 12646646 64 94765755436250 523 607501402373329303277 693 9128859288948648697434565901049913291115841281251241341131131252,2363,6443,7003,6943,3403,0602,8762,624	94
1 2 6 4 6 6 4 6 64 94 76 57 55 43 62 50 523 607 501 402 373 329 303 277 693 912 885 928 894 864 869 743 45 65 90 104 99 132 91 115 84 128 125 124 134 113 113 125 2,236 3,644 3,700 3,694 3,340 3,060 2,876 2,624	949
64 94 76 57 55 43 62 50 523 607 501 402 373 329 303 277 693 912 885 928 894 864 869 743 45 65 90 104 99 132 91 115 84 128 125 124 134 113 113 125 2,236 3,644 3,700 3,694 3,340 3,060 2,876 2,624	1,272
523 607 501 402 373 329 303 277 693 912 885 928 894 864 869 743 45 65 90 104 99 132 91 115 84 128 125 124 134 113 113 125 2,236 3,644 3,700 3,694 3,340 3,060 2,876 2,624	18
523 607 501 402 373 329 303 277 693 912 885 928 894 864 869 743 45 65 90 104 99 132 91 115 84 128 125 124 134 113 113 125 2,236 3,644 3,700 3,694 3,340 3,060 2,876 2,624	182
6939128859288948648697434565901049913291115841281251241341131131252,2363,6443,7003,6943,3403,0602,8762,624	951
45 65 90 104 99 132 91 115 84 128 125 124 134 113 113 125 2,236 3,644 3,700 3,694 3,340 3,060 2,876 2,624	2,972
2,236 3,644 3,700 3,694 3,340 3,060 2,876 2,624	356
	551
	8,651
186 253 266 271 276 232 228 215	749
6 8 21 15 23 23 17 27	75
151 [®] 194° 194 202 179 160 146 144	441
20 35 36 38 43 38 37 28	157
9 16 15 16 31 11 28 16	76
2,050 3,391 3,434 3,423 3,064 2,828 2,648 2,409	7,902
22 68 84 102 110 111 124 137	493
1,806 2,920 2,914 2,860 2,531 2,288 2.072 1,847	5,862
78 127 127 153 136 140 138 138	466
144 276 309 308 287 289 314 287	1,081
37 58 61 74 81 89 101 82	430
0 0 0 0 4 0 4 1	4
0 0 1 2 4 3 3 1	.9
37 58 60 72 73 86 94 80	417
20 45 38 29 52 47 59 58	328
	5,027
1,865 [°] 1,465 877 706 584 525 458 419	1,294
5,533 11,202 12,415 12,875 12,842 11,743 11,734 11,018 4	2,409
1,627 2,663 2,555 2,601 2,342 2,153 1,886 1,828	6,271
45 85 71 73 64 78 68 65	260
	3,331
197 313 220 223 241 237 204 162	752
218 85 9 1 2 1 2 2 2 2 2 2 2 2 2 2 2 2 2 2 2 2	
	7,288

ADULT MALE ARRESTS

									OVER	ADULT	
	CLASSIFICATION OF OFFENSES	30-34	35-39	40-44	45-49	50-54	55-59	60-64	OVER 65	TOTAL	
	MURDER & NONNEGLIGENT MANSLAUGHTER	216	166	122	96	54	45	19	40	1,755	. `
	MANSLAUGHTER BY NEGLIGENCE	37	16	20	15	7	11	1	6	278	
	FORCIBLE RAPE	264	156	76	46	41	12	6	14	2,050	
li i	ROBBERY	561	291	158	87	59	29	7	36	5,570	
	AGGRAVATED ASSAULT (Return A-4a-4d)	1,466	1,076	636		289	192	89	126	11,374	
	BURGLARY-BREAKING OR ENTERING	1,725	818	461	292	228	145	36	137	21,256	
	LARCENY-THEFT (Except Vehicle Theft)	5,447	3,254	2,310	1,627	1,210	839	519	762	49,896	
	MOTOR VEHICLE THEFT	664	412	241	199	121	72	13	45	6,901	
	OTHER ASSAULTS (Return A-4e)	2,257	1,335	854	555	380	238	114	136	16,521	
	ARSON	66	35	32	26	17	5	3	12	542	
	FORGERY & COUNTERFEITING	629	247	292	116	59	36	12	71	4,264	
	FRAUD	985	656	460	306	196	120	40	66	6,194	
	EMBEZZLEMENT	16	12	5	6	1	0	0	0	93	
	STOLEN PROPERTY, BUYING										
	RECEIVING, POSSESSING	150	105	70	70	45	32	11	14	1,180	
	VANDALISM	578	329	180	133	87	53	27	166	5,819	
	WEAPONS: CARRYING, POSSESSING, ETC.	1,945	1,255	795	523	384	272	110	141	15,185	
	PROSTITUTION AND COMMERCIALIZED VICE	186	100	84	66	47	31	20	. 9	1,640	
	SEX OFFENSES (Except										
	Forcible Rape and Prostitution) DRUG ABUSE	457	302	210	139	97	64	52	68	2,886	
	VIOLATIONS GRAND TOTAL	4,403	1,815	871	532	347	164	62	116	42,135	
	(1) SALE/MANUFACTURING							r			
	SUBTOTAL	458	211	119	82	53	21	8	30	3,658	
	OPIUM OR COCAINE	87	47	24	18	9	3	0	7	410	
	MARIJUANA	228	85	46	26	19	6	3	5	2,229	
	SYNTHETIC NARCOTICS	90	56	34	30	19	9	3	8	681	
	OTHER (Dangerous Non-Narcotic)	53	23	15	8	6	3	2	10	338	
	(2) POSSESSION SUBTOTAL	3,945	1,604	752	450	294	143	54	86	38,477	
	OPIUM OR COCAINE	359	157	75	40	36	7	9	7	1,941	
	MARIJUANA	2,672	1,063	487	281	174	93	29	48	29,947	
	SYNTHETIC NARCOTICS	220	105	40	24	31	10	5	5	1,943	
	OTHER (Dangerous Non-Narcotic)	694	279	150	105	53	, 33	- 11	26	4,646	
	GAMBLING TOTAL	387	272	239	189	129	155	83	104	2,571	
	BOOKMAKING	10	2	7	4	0	3	1	. 6	46	
		17	19	15	9	8	8	5	11	115	
	ALL OTHER GAMBLING	360	251	217	176	121	- 144	77	87	2,410	
	OFFENSES AGAINST FAMILY AND CHILDREN	321	255	127	63	52	30	7	13	1,544	
	DRIVING UNDER THE INFLUENCE	10,975 754	8,175	6,179	5,115	··· 4,341	2,921	1,641	1,437	83,248	
	DRUNKENNESS		443	318	257	227	151	81	98	10,522	
	DISORDERLY CONDUCT	29,045	20,610 2,122	16,157	13,559	11,970 690	8,655	4,667	4,187	240,621	
-	VAGRANCY	3,631 141	2,122	1,338 72	955 50	45	413 37	257 27	309 14	33,641 1,285	
	ALL OTHER OFFENSES (Except Traffic)	7,916	4,603	2,960	1,964	1,414	1,008	503	537	69,385	
	SUSPICION	443	208	2,500	58	45	1,008	7	12	3,456	
	CURFEW AND LOITERING LAW VIOLATIONS	440	200	111	50	40	20	(14	218	
	RUN-AWAYS			1 = 1, 1, 1, 1, 1,						85	
	TOTALS	75,665	49,158	35,378	27,511	22,582	15,753	8,414	86,766	642,115	
								-1		с. С	

a .a

CLASSIFICATION OF OFFENSES

MURDER & NONNEGLIGENT MANSLAUGHTER MANSLAUGHTER BY NEGLIGENCE FORCIBLE RAPE ROBBERY AGGRAVATED ASSAULT (Return A-4a-4d) BURGLARY-BREAKING OR ENTERING LARCENY-THEFT (Except Vehicle Theft) MOTOR VEHICLE THEFT OTHER ASSAULTS (Return A-4e) ARSON FORGERY & COUNTERFEITING FRAUD EMBEZZLEMENT STOLEN PROPERTY, BUYING RECEIVING, POSSESSING VANDALISM WEAPONS: CARRYING, POSSESSING, ETC. PROSTITUTION AND COMMERCIALIZED VICE SEX OFFENSES (Except Forcible Rape and Prostitution) DRUG ABUSE GRAND TOTAL VIOLATIONS (1) SALE/MANUFACTURING SUBTOTAL OPIUM OR COCAINE MARIJUANA SYNTHETIC NARCOTICS OTHER (Dangerous Non-Narcotic) (2) POSSESSION SUBTOTAL OPIUM OR COCAINE MARIJUANA SYNTHETIC NARCOTICS OTHER (Dangerous Non-Narcotic) GAMBLING TOTAL BOOKMAKING NUMBERS AND LOTTERY ALL OTHER GAMBLING OFFENSES AGAINST FAMILY AND CHILDREN DRIVING UNDER THE INFLUENCE LIQUOR LAWS DRUNKENNESS DISORDERLY CONDUCT VAGRANCY ALL OTHER OFFENSES (Except Traffic) SUSPICION CURFEW AND LOITERING LAW VIOLATIONS RUN-AWAYS TOTALS



ADULT FEMALE ARRESTS

17	18	19	20	21	22	23	24	25-29
12	10	11	8	8	8	7	9	55
2	0	3	2	2	2	ີ ຄ .1	1	6
2	0	2	3	4	5	4	1	0
26	42	49	47	45	51	29	25	127
38	62	56	81	70	65	76	56	292
105	152	99	100	94	99	66	65	236
1,533	1,692	1,582	1,388	1,396	1,240	1,225	1,113	4,496
55	67	54	43	65	48	30	29	94
109	126	148	166	171	127	113	121	525
2	2	1	4	3	5	3	5	22
56	118	142	138	137	118	128	136	496
46	99	192	206	229	265	270	232	944
2	1	0	2	1	2	0	4	6
-	•							
В	5	10	6	10	8	4	13	44
37	39	41	45	30	34	25	33	132
28 °	32	56	60	67	83	60	65	267
53	216	289	319	343	313	278	240	771
. 9	5	11	9	13	8	13	15	30
338	556	600	541	573	485	453	417	1,331
24	37	54	64	31	37	54	35	122
24	2	4	5	6	4	6	3	29
18	25	30	34	16	20	29	14	47
2	7	8	18	5	8	11	8	31
2	. 3	12	7	4	5	8.3	10	15
314	519	546	477	542	448	399	382	1,209
13	23	34	28	43	35	31	35	143
233	391	398	323	358	297	253	225	653
16	31	24	34	34	27	32	36	97
52	74	90	92	107	89	83	86	316
5	5	. 7	13	7	7	9	3	41
0	Ö	0	0	0	0	0	0	0
0	0	0	0	. 0	0	0 "	0	0
्या 5	5		13	7	7	9	3	41
5	5	3	12	5	3	8	5	19
70	163	231	279	283	257	266	233	971
217	154	88	88	96	67	67	49	219
386	803	864	910	911	837	863	745	3,038
235	353	369	385	382	320	305	285	948
5		6	4	4	4	8	3	25
453	924	1,272	1,356	1,468	1,158	990	821	2,904
29	36	38	51	38	46	41	37	114
51					: 			
64								0
3,981	5,670	6,224	6,266	6,455	5,665	5,342	4,761	18,153


05

ADULT FEMALE ARRESTS

CLASSIFICATION OF OFFENSES	30-34	35-39	40-44	45-49	50-54	55-59	60-64	OVER 65	ADULT TOTAL
MURDER & NONNEGLIGENT MANSLAUGHTER	47	34	19	16	13	8	5	4	274
MANSLAUGHTER BY NEGLIGENCE	3	4	2	1	0	1	1	0	31
FORCIBLE RAPE	3	3	0	. 0	1	0	0	1	29
ROBBERY	66	29	14	5	6	1	0	7	569
AGGRAVATED ASSAULT (Return A-4a-4d)	188	125	104	62	34	30	13	9	1,361
BURGLARY-BREAKING OR ENTERING	117	65	62	33	14	5	5	3	1,320
LARCENY-THEFT (Except Vehicle Theft)	2,933	1,924	1,311	954	797	587	408	480	25,059
MOTOR VEHICLE THEFT	67	40	24	10	9	4	1	· ^C 3	643
OTHER ASSAULTS (Return A-4e)	296	181	132	56	39	32	14	21	2,377
ARSON	9	.01	6	1	1	3	0	2	78
FORGERY & COUNTERFEITING	218	137	44	29	27	8	5	10	1,947
FRAUD	685	482	284	191	98	35	14	34	4,306
EMBEZZLEMENT	5	402	204	2	- 0	1	.0	0	-4,000
STOLEN PROPERTY, BUYING	J	1	Ū	2	Ū	•		Ū	00
RECEIVING, POSSESSING	23	15	11	2	4	4	0	0	167
VANDALISM	23 58	44	30	20	10	4	3	6	591
WEAPONS: CARRYING, POSSESSING, ETC.	205	143	86	20 56	36	19	14	7	1,284
PROSTITUTION AND COMMERCIALIZED VICE	205	143	85	55	29	23	4	· · · · · · · · · · · · · · · · · · ·	3,474
SEX OFFENSES (Except									
Forcible Rape and Prostitution)	20	15	6	5	1	0	0	0	160
DRUG ABUSE									
VIOLATIONS GRAND TOTAL	679	283	165	77	67	27	14	13	6,619
(1) SALE/MANUFACTURING			14		0				
SUBTOTAL	59	34	29	10	12	1	1	2	606
OPIUM OR COCAINE	11	8	5	3	4	0	0	2	94
MARIJUANA	25	15	12	2	. 2	1	0	0	290
SYNTHETIC NARCOTICS	14	10	5	5	5	. 0	1 . 1 .	. 0	138
OTHER (Dangerous Non-Narcotic)	9	1	7	0	1	0	0	0	.84
(2) POSSESSION SUBTOTAL	620	249	136	67	55	26	13	. 11	6,013
OPIUM OR COCAINE	84	26	13	10	4	2	0	0	524
MARIJUANA	331	139	79	24	35	14	7	8	3,768
SYNTHETIC NARCOTICS	44	20	7	11	7	2	1	. 1	424
OTHER (Dangerous Non-Narcotic)	161	64	37	22	9	8	5	2	1,297
GAMBLING TOTAL	20	27	13	-9	6	5	3	'n	181
BOOKMAKING	0	0	4	0	0	0	0	0	4
NUMBERS AND LOTTERY	0	4	1	0	0	0	0	0	5
ALL OTHER GAMBLING	20	23	8	9	6	5	3	. 1	172
OFFENSES AGAINST FAMILY AND CHILDREN	20	16	6	5	2	. 1	0	1	116
DRIVING UNDER THE INFLUENCE	773	623	585	419	323	208	97	73	5,854
LIQUOR LAWS	127	101	81	39	29	33	12	12	1,479
DRUNKENNESS	2,107	1,727	1,465	1,053	823	459	296	182	17,469
DISORDERLY CONDUCT	606	390	292	142		63	14	34	5,256
VAGRANCY	15	12	6	10	5	3	0	0	113
ALL OTHER OFFENSES (Except Traffic)	1,294	837	527	303	197	98	56	66	14,724
SUSPICION	69	33	19	303		3	1	1	566
CURFEW AND LOITERING LAW VIOLATIONS	00	00	10	, U	7	Ų.			51
COM EN AND CONCINING FAM MORAHOMO									
RUN-AWAYS									64







Law Enforcement Code of Ethics

As a Lam Enforcement Officer, my fundamental duty is to serve mankind; to safeguard lives and property; to protect the innocent against deception, the weak against oppression or intimidation, and the peaceful against violence or disorder; and to respect the Constitutional rights of all men to liberty, equality and justice.

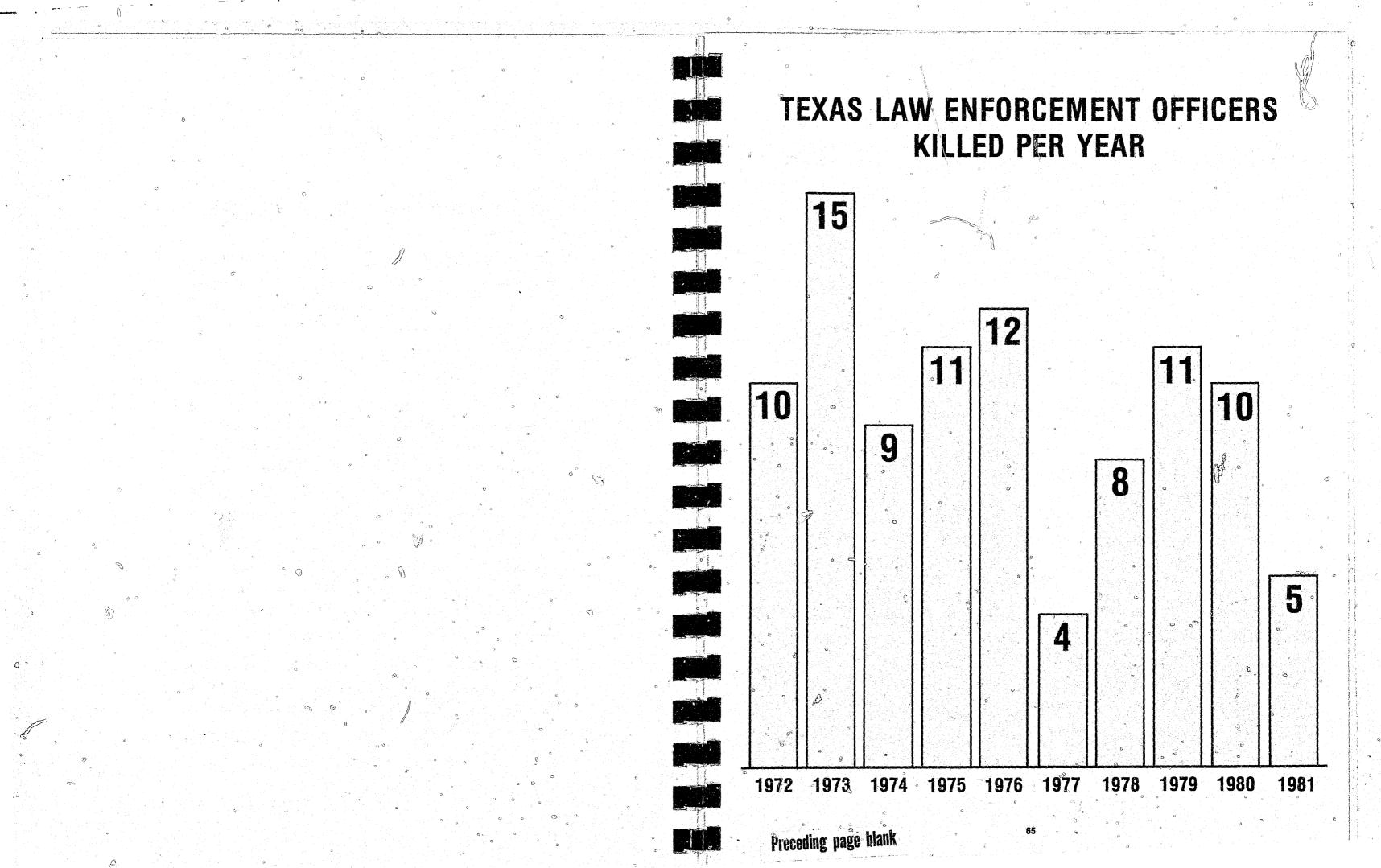
I will keep my private life unsullied as an example to all; maintain courageous calm in the face of danger, scorn, or ridicule; develop self-restraint; and be constantly mindful of the welfare of others. Honest in thought and deed in both my personal and official life, I will be exemplary in obeying the laws of the land and the regulations of my department. Whatever I see or hear of a confidential nature or that is confided to me in my official capacity will be kept ever secret unless revelation is necessary in the performance of my duty.

I Will never act officiously or permit personal feelings, prejudices, animosities or friendships to influence by decisions. With no compromise for crime and with relentless prosecution of criminals, I will enforce the law courteously and appropriately without fear or favor, malice or ill will, never employing unnecessary force or violence and never accepting gratuities.

Preceding page blank



I PPENGNIZE the badge of my office as a symbol of public faith, and I accept it as a public trust to be held so long as I am true to the ethics of the police service. I will constantly strive to achieve these objectives and ideals, dedicating myself before God to my chosen profession ... law enforcement.



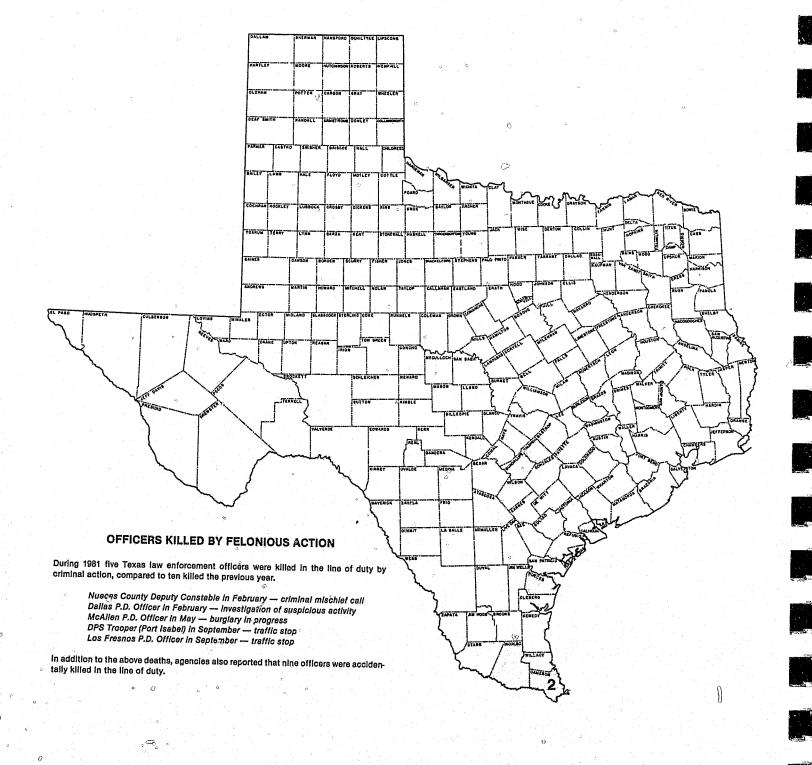


TEXAS LAW ENFORCEMENT OFFICERS KILLED IN THE LINE OF DUTY IN 1981

81

0 0

Ð



ASSIGNMENT INFO TYPE OF ASSIGNMENT **Two Man Vehicle** One Man Vehicle Alone Assisted Detective Alone Assisted Other Alone Assisted TOTAL

ASSAULTS BY AC

CIRCUMSTANCES

Disturbance Call Burglary in Progress Robbery in Progress Attempting Other Arrests Civil Disorder Handling, Transporting Prisoners Investigating Suspicious Persons or Circumstances Ambush - No Warning Mentally Deranged Traffic Pursuits and Stops All Other TOTAL

Full-time sworn law

Police Departme Sheriff's Departi Texas DPS TOTAL

Full-time civilian emi

Police Departme Sheriff's Departr Texas DPS TOTAL

TEXAS OFFICERS ASSAULTED IN THE LINE OF DUTY-1981 FROM ACTUAL REPORTS COVERING 97.2% OF POPULATION


ORMATION			ASSAULTS BY WEAPON	X 1
	NUMBER ASSAULTED	WEAPON		NUMBER ASSAULTED
	885	Firearm Knife; Cutting In:	strument	276 128
	783 806	Other Dangerous Hands, Fists, Fee TOTAL	Weapon	267 2,359
	58 148			3,030
		•	INJURY INFORMATION	
	139	2		NUMBER
	211 3,030	INJURY		ASSAULTED
		Without Injury		1,738
		With Injury		1,292
		TOTAL		3,030
CTIVITY				
	NUMBER		ASSAULTS BY TIME	
	ASSAULTED	TIME		NUMBER
	943			ASSAULTED
	48	12 a.m 2 a.m.		
	30	2 a.m 4 a.m.		639
	548	4 a.m 6 a.m.		412
	15	6 a.m 8 a.m.		116
	550	8 a.m 10 a.m.		<i>1</i> 54
		10 a.m 12 p.m.		86
	208	12 p.m 2 p.m.		93
	17	2 p.m 4 p.m.		96
	° 33	4 p.m 6 p.m.		126
	380	6 p.m 8 p.m.		210 283
	258	8 p.m 10 p.m.		
	3,030	10 p.m 12 a.m.		387
	-,	TOTAL		528
Offi	cers Assaulted Cl		<u>8</u>	3,030


TOTALS OF FULL-TIME LAW ENFORCEMENT EMPLOYEES AS OF OCTOBER 31, 1981

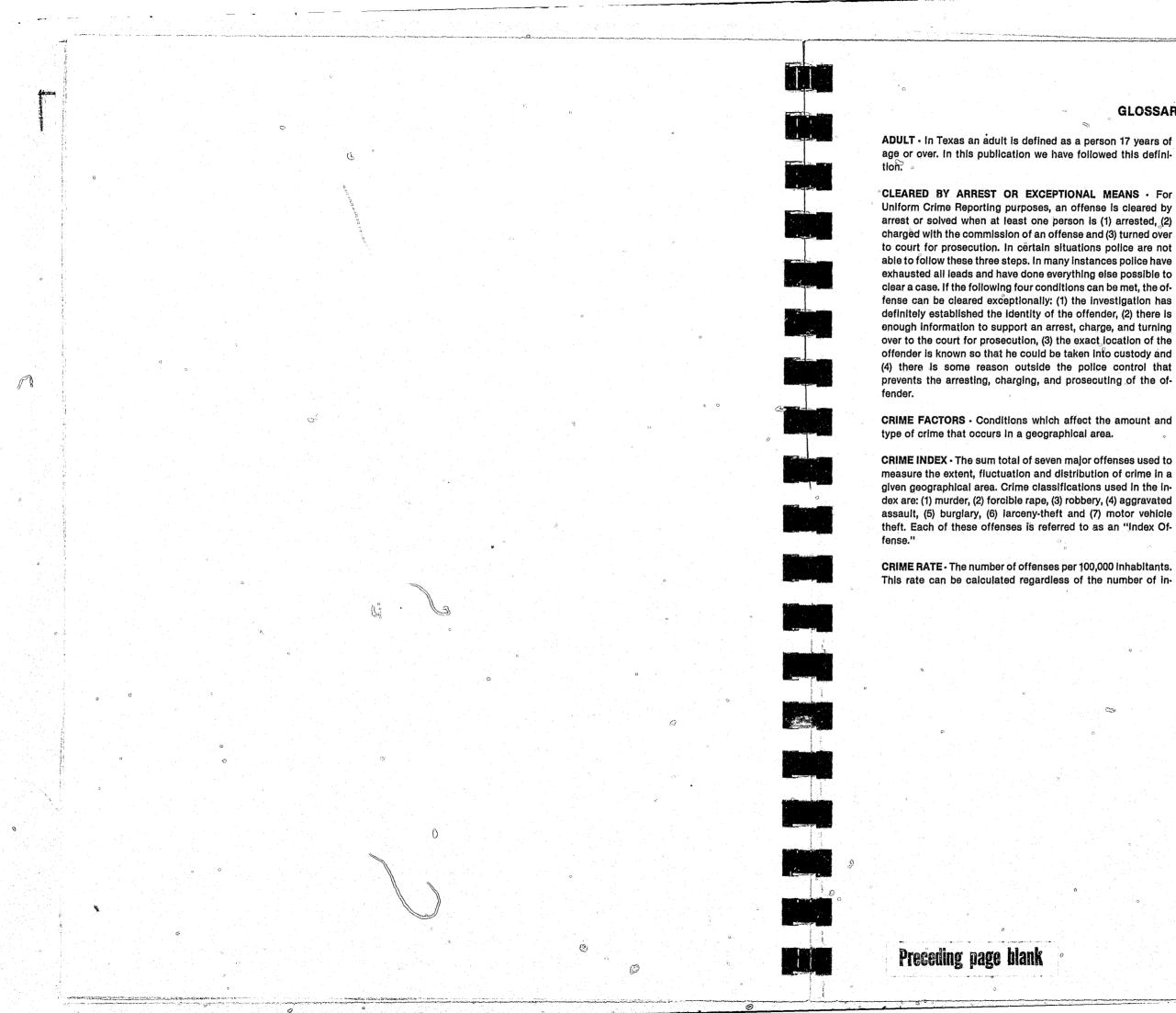
enforcement officers	Male	Female	TOTAL
ents	° 17,355	1,001	18,356
ments	4,625	619	5,244
	2,517	29	2,546
	24,497	1,649	26,146
ployees			
ents	1,667	3,833	5,500
ment	1,009	1,253	2,262
	569	1,350	1,919
	3,245	6,436	9,681
and the second			

NUMBER OF EMPLOYEE SURVEY FORMS RETURNED

Police Departments - 486 Sheriff's Departments - 254 Texas DPS - 1







GLOSSARY OF TERMS

habitants in your city or county. To compute rates, divide the population by 100,000 and divide the number of offenses in each class by that answer. The answer is the number of offenses in that class per 100,000 and is your crime rate for that offense. Example: (a) Population for your jurisdiction, 75,000. (b) Number of burglarles for your jurisdiction for a year, 215. Divide 75,000 by 100,000 - 0.75. Divide 215 by 0.75 - 286.7. Your burglary rate: 286.7 per 100,000 inhabitants. The number 0.75 can now be divided into your totals in any offense class to produce a crime rate for that offense.

JUVENILE - In Texas a juvenile is defined as a person 16 years of age or under. In this publication we have followed this definition.

NON-VIOLENT CRIME - Consists of the Index Offenses of Burglary, Larceny-Theft and Motor Vehicle Theft.

PART I OFFENSES . The first of two main categories of crime classes composing a universal crime classification system established for crime reporting purposes. Part I Offenses are by their nature more serious and/or occur most frequently. The monthly tabulation of Part I Offenses provides a count of "offenses known."

PART II OFFENSES - The second of two main categories of crime classes composing a universal crime classification system established for crime reporting purposes. Part II Offenses are generally less serious in nature and/or occur less frequently. Monthly tabulations of Part II Offenses are limited to arrest information only.

VIOLENT CRIME - Consists of the Index Offenses of Murder, Forcible Rape, Robbery and Aggravated Assault.

