Projected Demand for Substance Abuse Felony Punishment Facility (SAFP) Beds



September 14, 1994

Criminal Justice Policy Council P.O. Box 13332 Austin, Texas 78711-3332 (512) 463-1810

Tony Fabelo, Ph.D. Executive Director

ACQUISITION

Projected Demand for Substance Abuse Felony Punishment Facility (SAFP) Beds

155537

U.S. Department of Justice National Institute of Justice

This document has been reproduced exactly as received from the person or organization originating it. Points of view or opinions stated in this document are those of the authors and do not necessarily represent the official position or policies of the National Institute of Justice.

Permission to reproduce this copyrighted material has been grayed by Criminal Justice Policy

Cpuncil

to the National Criminal Justice Reference Service (NCJRS). Further reproduction outside of the NCJRS system requires permission of the copyright owner.

September 14, 1994

P.O. Box 13332
Austin, Texas 78711-3332
(512) 463-1810

Tony Fabelo, Ph.D. Executive Director

Note from the Director

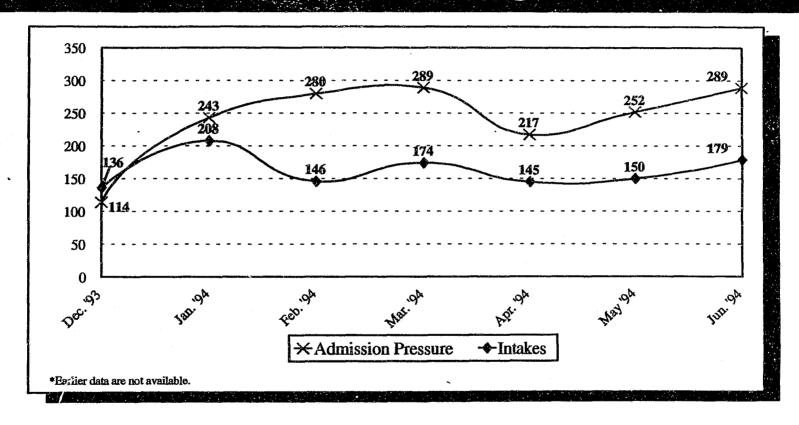
This report presents a projection of the program bed capacity necessary to meet the demand for placement in the Substance Abuse Felony Punishment Facilities (SAFP) by fiscal year 1996. An analysis was conducted, related to (a) screening patterns identifying the proportion of probationers that meet SAFP criteria in Dallas, Harris, Tarrant, Bexar and Travis Counties; and (b) the demand for parole Intermediate Sanctions SAFP and relapse program bed capacity. The results indicate a need for 7,260 SAFP program beds by fiscal year 1996. This capacity would allow more than 11,000 offenders to be treated in the program.

The present backlog in county jails of 1,154 offenders awaiting transfer to SAFP facilities will start decreasing in December 1994 and is projected to be completely removed by September 1995. The capacity of the program after that time should meet projected demand. Moreover, although the capacity of SAFP facilities is planned now to be 10,598 beds by November 1996, the need to find substance abuse programs would only be necessary for 7,200 beds.

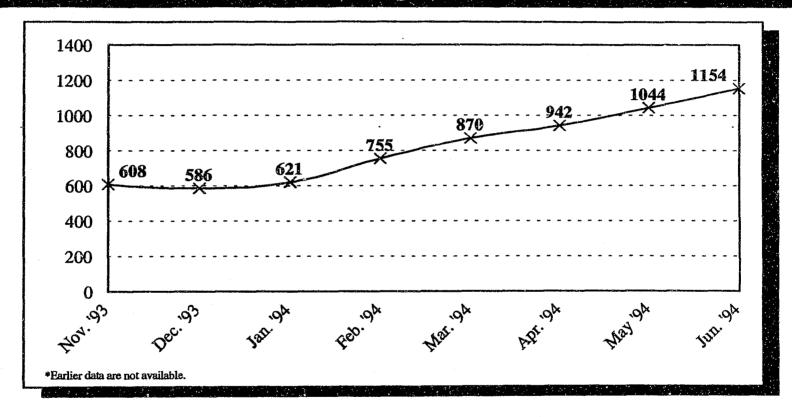
Tony Fabelo, Ph.D. Executive Director

Part I: SAFP Population Analysis

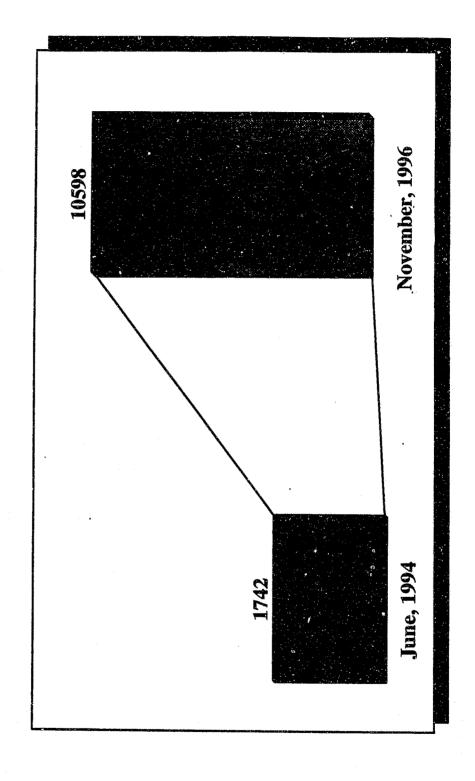
SAFP Probation Admission Pressure has Exceeded Intakes to the Program



Shortfall of Intakes has Created a Backlog of Offenders Awaiting Transfer to SAFP



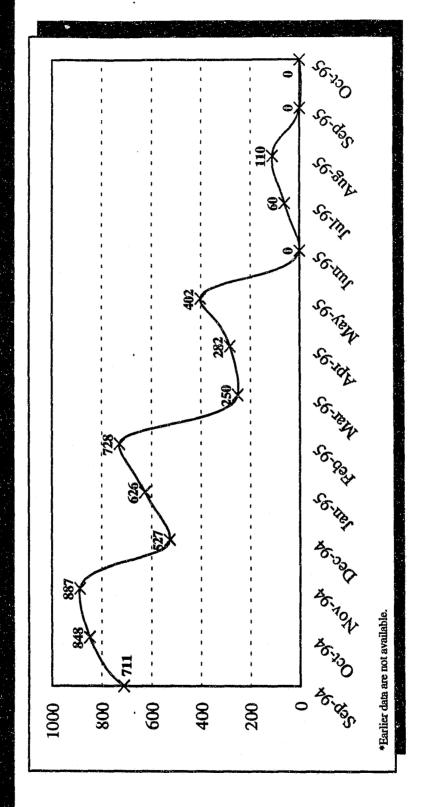
SAFP Capacity is Projected to Expand to 10,598 Beds by November 1996



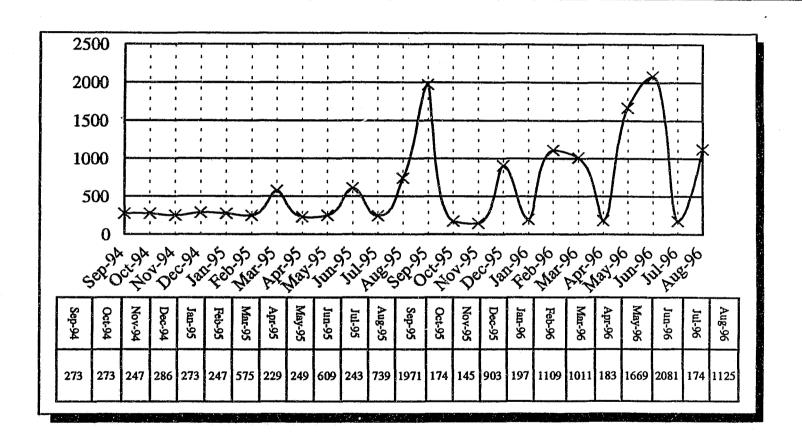
Projected Expansion of SAFP Probation and SAFP-ISF Facilities, August 1994 to November 1996

	D. SMP	5 MT:17		Ni i	IN	Temperated in Book to Date
·	2 22 2 2 2 2 2 2 2 2 2 2 2 2 2 2 2 2 2 2	Male	Female	Male	Female	
Marko	8-94		256			
Brownwood	· 8-94	500		. !		
San Diego	12.94	500				
Hondo	2-95		<u> </u>	500		
Winston	3-95	500				
Burnet	3-95		332		168	
Dayton	8-95		500			2-95 to 7-95
Brownfield	9-95	500				3-95 to 8-95
Pininyiew	9-95	500				3-95 to 8-95
Jasper	9-95	500				1-95 to 8-95
Beaumont	2.96	1,000				3-95 to 2-96
Bonham	5-96	1,000				1-95 to 4-96
Extinous	8-96	1,000				1-95 to 7-96
Bryan/College Station	11-96	1,000				3-95 to 11-96
iora.		3,000	1.100	59)	168	
Total Capacity	1	1	1		1	8,856
Expansion	1				1	
Current Capacity						1,742
Grand Total	1	1	1	!	1	10,598

Present Pressure Scenario: Projected Timeline to Deplete SAFP Backlog



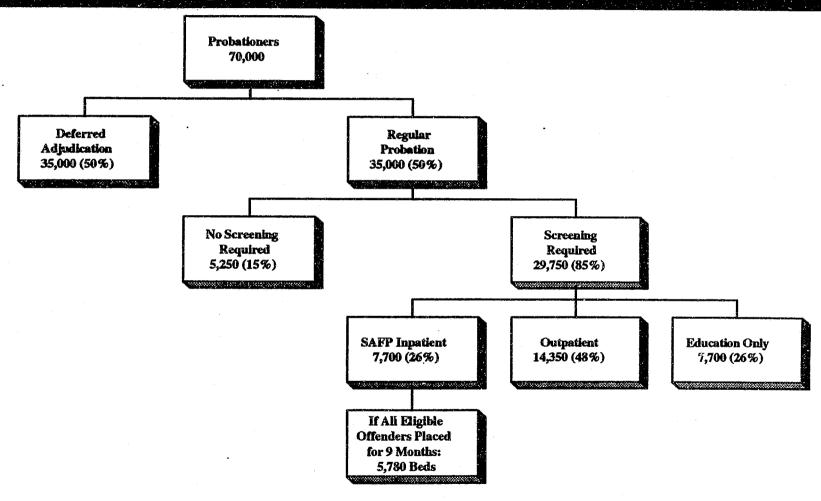
Necessary Pressure to Fill Presently Planned Maximum SAFP Probation Capacity



· Methodology of the Projection

- ✓ The projected number of offenders sentenced to probation is based on the
 JUSTICE projections of March 28, 1994.
- ✓ The number of SAFP eligible probationers was calculated based on screening estimates provided by officials from the Community Supervision and Corrections Departments of Dallas, Harris, Tarrant, Bexar, and Travis Counties.
- ✔ The screening of probationers identifies those offenders that are more likely to need in-patient substance abuse treatment.
- ✓ These counties represent 65% of the projected number of offenders sentenced to probation in the state.
- ✓ It is assumed that the average percentage of probationers who are eligible for SAFP in the counties listed above will apply to the state probation population.

Projected Number of SAFP Program Beds Required for Probationers in 1995



Total Projected SAFP Program Bed Demand

SAFP Probation	5,780
ISF - SAFP	920
Relapse Beds*	500
Total Beds	7,200

^{*}Relapse Beds include TC relapses.

7,200 SAFP Program Beds Serve 11,500 Clients

SAFP Probation

5,780

Average Length of Stay:

9 months

Number of Clients Served per Year:

7,700

ISF - SAFP

920

Average Length of Stay:

6 months

Number of Clients Served per Year:

1,840

Relapse Beds*

500

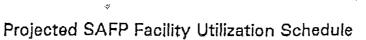
Average Length of Stay:

3 months

Number of Clients Served per Year:

2,000

Total Clients Served per Year 11,540



		FY '95		FY '96 a	
UNIT	TREATMENT BEGIN DATE	SAFP	COUNTY JAIL BACKLOG	SAFP	COUNTY JAIL BACKLOG
Marlin	On-line	500		500	
Central	On-line	200		200	
Ellis II Special Needs	On-line	175		175	
Breckenridge	On-line	500		500	
Hondo	02/95	500		500	
Dayton	08/95	500		500	
Hilltop	On-line	200		200	
Jester I	On-line	323		323	
Ramsey II	On-line	200		200	
Brownwood	On-line	500		500	
San Diego	12/94	500		500	
Burnet	03/95	500		500	
Winnsboro	03/95	500		500	
Plainview	09/95		500	500	
Jasper	09/95		500	500	
Beaumont	09/95		1,000	1,000	
Bonham	As required		1,000		1,000
Edinburg	As required		1,000		1,000
Bryan/College Station	As required		1,000		1,000
Brownfield	As required		500		500
TOTAL		8,098	5,500	7,098	3,500
TOTAL BEDS BY FISCAL YEAR		10,598 b		10,598 ь	

a: It is recognized that there is a need for additional funding for programs and continuum of care. This will be addressed in the administrator's statement when the legislative appropriation request is submitted for TDCJ.

September 16, 1994

b: The remaining 1,402 beds (12,000 - 10,598) will be sited as the demand for SAFP beds require. 3,000 "N-Group" beds have been purchased using substance abuse monies. The balance of 1,381 beds will be utilized in the "N-Group" or other TDCJ facilities.